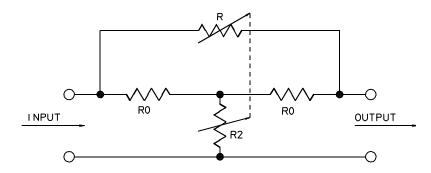
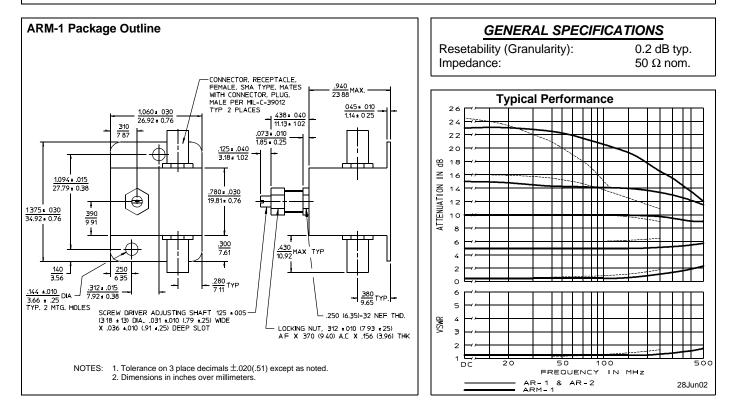
AR & ARM Series VARIABLE ATTENUATORS, MANUAL

DC to 400 MHz / 20 dB Attenuation Range / Broadband / SMA or BNC Connectors



PRINCIPAL SPECIFICATIONS								
Model Number	Mechanical Configuration	Frequency Range, MHz	Performance Bandwidth, MHz	Attenuation Range, dB, Min.	Insertion Loss, dB, Max.	VSWR, Max.	CW Power, W	Weight, oz (g), Nom.
AR-1	Screw Drive/Lock BNC Female	DC - 100	DC - 10 DC - 100	0 - 20 0 - 15	0.7 1.25	1.5:1 1.5:1	1	8 (228)
AR-2	Knob Drive/Lock BNC Female	DC - 100	DC - 10 DC - 100	0 - 20 0 - 15	0.7 1.25	1.5:1 1.5:1	1	5.5 (156)
ARM-1	Screw Drive/Lock SMA Female	DC - 400	DC - 50 DC - 200 DC - 400	0 - 20 0 - 13 0 - 8	1.0 1.5 2.5	1.5:1 1.8:1 2.2:1	0.5	1.4 (40)



General Note: The AR/ARM series are continuously variable attenuators utilizing compensated Bridged Tee networks to vary signal power. They have the advantage of being very broadband and constant in impedance. Each is designed for high reliability and can be supplied screened to meet specific applications.

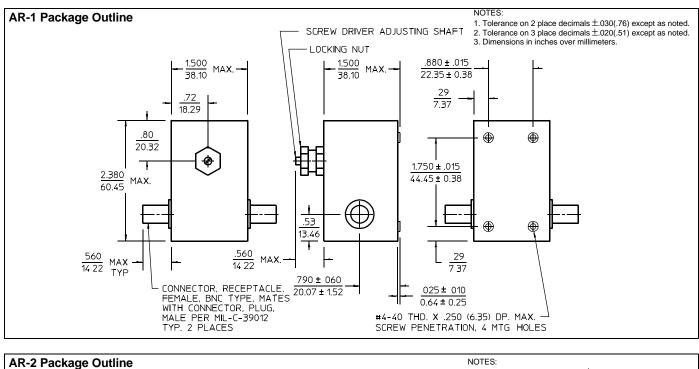


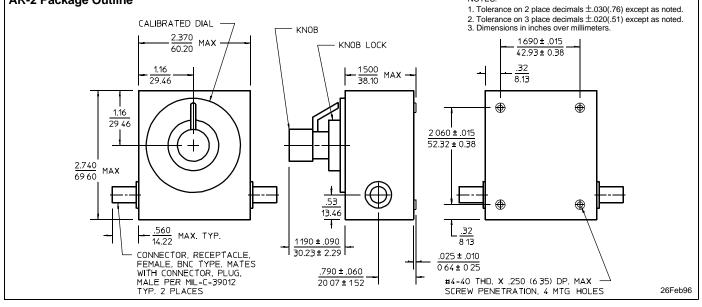
For further information contact MERRIMAC / 41 Fairfield Pl., West Caldwell, NJ, 07006 / 973-575-1300 / FAX 973-575-0531

AR & ARM Se- VARIABLE ATTENUATORS, MANUAL

DC to 400 MHz / 20 dB Attenuation Range / Broadband / SMA or BNC Connectors







For further information contact MERRIM AC /41 Fairfield PL,W est Calive IL,NJ,07006 / 973-575-1300 /FAX 973-575-0531