

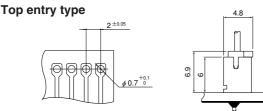




The KR connector features a mounting height as low as 6.9mm and a thickness as thin as 4.8mm (for top entry type). It is suitable for interconnection of a wide range of electronic equipment such as VCRs, video cameras, car stereo systems and communication equipment.

- Folded beam double-leaf contact construction
- Twin U-slot insulation displacement section
- Strain relief
- Compatible with the PH crimp style connector
- Surface mount model (SMT)

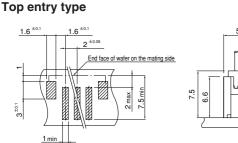
<Through-hole type>



Note: 1. The above figure is the figure viewed from soldering side.

- 2. Tolerances are non-cumulative: ±0.05mm for all centers.
- 3. Hole dimensions differ according to the type of PC board and piercing method. If PC board made of hard material are used, the hole dimensions should be larger. The hole dimensions above should serve as a guideline. Contact JST for details.

<SMT type/SM4 type>



Note: 1. The above figure is the figure viewed from the connector mounting side.

2. Tolerances are non-cumulative: ±0.05mm for all centers. The dimensions above should serve as a guideline. Contact JST for details.

(2)

Specifications –

- Current rating: 1.0 A AC, DC (AWG #26) Voltage rating: 100 V AC, DC
- Temperature range: -25°C to +85°C (including temperature rise in applying electrical current)
- Contact resistance: Initial value/ 10 mΩ max.
- After environmental tests/ 20 mΩ max. Insulation resistance: 1,000 MΩ min.
- Withstanding voltage: 800 VAC/minute
- Applicable wire: UL1571, 1061
- (Contact JST for details regarding other UL styles.) AWG #28, #26 Conductor/ 7 strands, tin-coated Insulation O.D./ 0.9 to 1.0 mm (The standard applicable wire for connectors having 13 circuits or more is UL 1061.)
- Applicable panel thickness: 0.8 to 1.6 mm

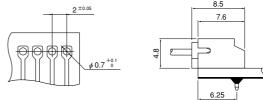
* Refer to "General Instruction and Notice when using

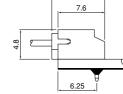
- Terminals and Connectors" at the end of this catalog.
- * Contact JST for details.
- * Compliant with RoHS.

Standards ·

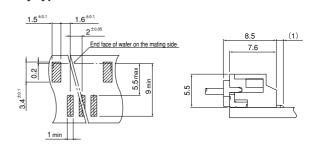
- N Recognized E60389
- € Certified LR20812

Side entry type



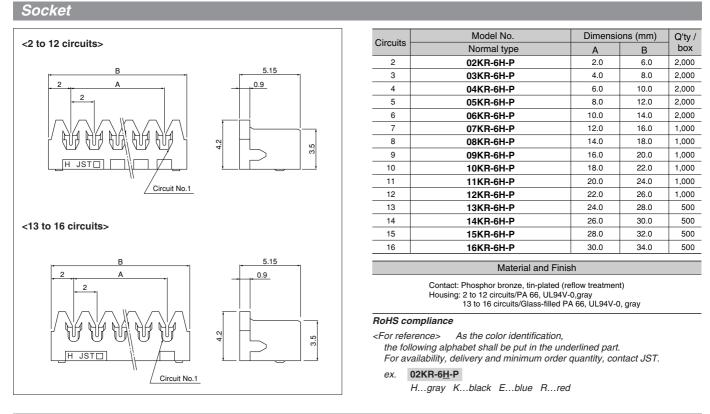


Side entry type



JST

KR CONNECTOR



Shrouded header

The shrouded headers are interchangeable with those of the PH crimp style connectors and CR and KRD insulation displacement connectors.