Agency Approvals

Electrical Characteristics

% of Ampere

Rating

100%

150%

Agency

91

Ð

481 Series Alarm Indicating Fuse



Agency File Number

E71611

29862

|--|

481 Series alarm indicating fuses are designed to reduce down time by immediately pinpointing the blown (open) circuit while triggering an LED or audio alarm. This item requires 482 Series mating fuse holder.

All ranges of 481 Series fuses are available as our original design, and the 2-20 amp range is now available as a RoHS compliant option (use the "P" designator when ordering). See the part numbering section of this data sheet for related ordering instructions.

E a a fai	
Featu	ires

0.080A - 20A

0.080A - 20A

Opening Time

10 Minutes, Minimum

5 Minutes, Maximum

- Color-coded indicator flags indicate ampere rating.
- Clear plastic lens option available for additional safety.
- Body is constructed of black plolyphenylene sulfide with UL-94V0 flammability rating.

RoHS

(SP

- Contacts made of bright alloy-plated beryillioum copper.
- RoHS compliant

Applications

Ideal for telecommunications and control panel circuits

Ampere		Max		Body	Nominal			ency ovals
Rating (A)	Amp Code	Voltage Rating (V)	Interrupting Rating	Color Code	Cold Resistance (Ohms)	Nominal Melting I²t (A² Sec.)		
0.180*	.180	ji		Yellow	6.25	0.0400	X	Х
0.200*	.200]		Red/Black	5.70	0.0576	X	X
0.250*	.250]	40A @ 175 VDC	Violet	4.20	0.0625	Х	X
0.375*	.375			Gray/White	2.00	0.230	X	X
0.500*	.500			Red	1.52	0.490	Х	X
0.650*	.650			Black	1.25	0.723	X	X
0.750*	.750		450A @ 60 VDC	Brown	.980	1.32	Х	X
1.00*	001.			Gray	.665	1.82	X	X
1.33*	1.33		300A @ 125 VAC	White	.480	3.13	X	X
1.50*	01.5	125 VAC	(up to 20A)	Yellow/White	.385	2.55	X	X
2.00	002.	&	•	Orange	.120	10.2	X	X
2.50	02.5	125 VDC	300A @ 125 VDC	Orange/White	0.093	16.0	X	X
3.00	003.		(up to 15A)	Blue	.0670	25.0	X	X
3.50	03.5			Blue/White	.0415	10.5	X	X
4.00	004.		200A @ 125 VDC	Brown/White	.0350	36.0	X	X
5.00	005.		(up to 20A)	Green	.0285	64.0	X	X
7.50	07.5			White/Black	.0113	121.0	X	X
10.0	010.		460A @ 60 VDC	White/Red	.00840	380.3	X	X
12.0	012.		(up to 15A)	Yellow/Green	.00660	571.2	X	X
15.0	015.			Blue/Red	.00580	900.0	X	X
20.0**	020.			White/Green	.00394	1024.0	X	X

* 0.180A thru 1.5A items are not available for sale as a RoHS compliant "P" option

**20A Fuseholder must be used. Fuse is keyed to prevent insertion in lower rated holders.

20A Fuseholder is designed to accept all ratings up to 20 amperes.

Additional Information







© 2015 Littelfuse, Inc. Specifications are subject to change without notice. Application testing is strongly recommended. Revised: 09/17/15

Special Application Fuses 481 Series Alarm Indicating Fuse



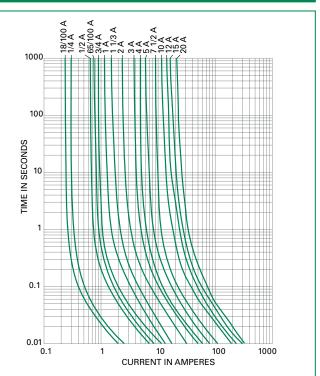


Product Characteristics

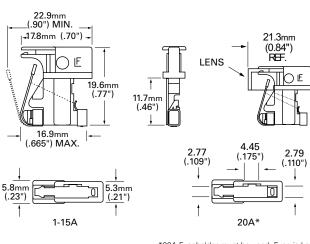
	Body: Polyphenylene Sulfide (UL 94VO)	
Material	Terminations: Beryllium Copper/Tin Plated	
	Optional Lens: Nylon	
Vibration	MILSTD-202 Method 201	

Operating Temperature	– 55°C to 125°C.
Thermal Shock	Withstands 5 cycles of – 55°C to 125°C
Insulation Resistance (After Opening)	Greater than 10,000 ohms.

Average Time Current Curves




Dimensions



*20A Fuseholder must be used. Fuse is keyed to prevent insertion in lower rated holders. 20A Fuseholder is designed to accept all ratings up to 20 amperes.

Part Numbering System



© 2015 Littelfuse, Inc. Specifications are subject to change without notice. Revised: 09/17/15