

Compact, Water Resist and Durable. This connector for electrical connection can be used on both waterproof and nonwaterproof conditions, depending on the usage. Just by placing a rubber part will change it into a water resistant connector. Both conditions are using the same header.

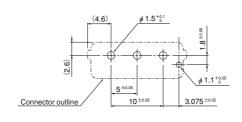
- Waterproof performance [Grade 7 ingress protection of JIS C 0920 (IPX7 of IEC 60529)]
- Control key system
- Contacting part of contact is hardly deformed
- Inner locking system
- Compact design

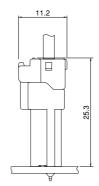
Specifications -

- Current rating: 7 A AC, DC (AWG #18)
- Voltage rating: 300 V AC, DC
- Temperature range: -25°C to +85°C (including temperature rise in applying electrical current)
- Contact resistance: Initial value/ 10 m Ω max. After environmental tests/ 20 m Ω max.
- Insulation resistance: 1,000 M Ω min.
- Withstanding voltage: 1,500 VAC/minute • Applicable wire: Conductor size/ AWG #22 to #18
 - Insulation O.D./ 2.32 to 2.83 mm
 - 1.52 to 2.03 mm
- Waterproof grade: Grade 7 ingress protection of JIS C 0920 (IPX7 of IEC 60529)
- * Refer to "General Instruction and Notice when using
- Terminals and Connectors" at the end of this catalog.
- * Contact JST for details.
- * Compliant with RoHS.

Standards -

- Recognized E60389
- G- Certified LR20812
- A File No.R50073100





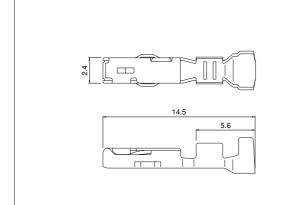
Note: 1. The above figure is the figure viewed from the connector mounting side. 2. Tolerances are non-cumulative: ±0.05mm for all centers.

3. The dimensions above should serve as a guideline. Contact JST for details.

WPJ CONNECTOR

(Non-waterproof type)

Contact



Madal Na	Applicable wire		Insulation O.D. (mm)	0	
Model No.	mm ²	AWG#	Insulation O.D. (mm)	Q'ty / reel	
SWPJR-21T-M0.5	0.33~0.83	22~18	2.32~2.83	4,500	
SWPJR-21T-M0.5A	0.33~0.83	22~18	1.52~2.03	4,500	

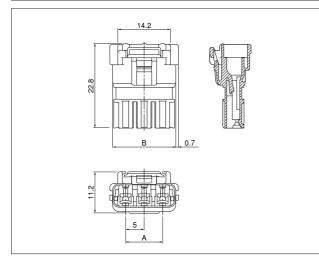
Material and Finish

Copper alloy, tin-plated (reflow treatment)

RoHS compliance

Contact	Crimping	Applicator			
Contact	machine	Crimp applicator	Dies	Crimp applicator with dies	
SWPJR-21T-M0.5		MKS-L	MK/SWPJR/T-21-05	APLMK SWPJR/T21-05	
3WF3H-211-W0.5	AP-K2N	—	—	_	
SWPJR-21T-M0.5A		MKS-L	MK/SWPJR/T-21-05A	APLMK SWPJR/T21-05A	
3WF3H-211-W0.5A		_	_	_	

Housing



Receptacle housing

Circuits	Model No.	А	В	Q'ty / box
2	WPJR-02V-1-S	-	12.1	1,000
3	WPJR-03V-1-S	10.0	17.1	1,000
Material				

Glass-filled PBT, UL94V-0, natural (white)

RoHS compliance

<For reference> Polarizing key pattern

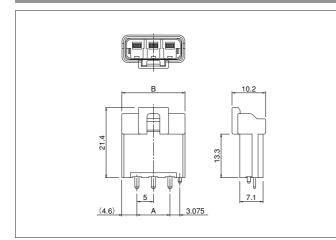
Key pattern No.1(Color: Natural): WPJR-02V-1-S

Key pattern No.2(Color: Red): WPJR-02V-2-R

Key pattern No.3(Color: Blue): WPJR-02V-3-E

For availability, delivery and minimum order quantity, contact JST.

Header



Circuits	Model No.	А	В	Q'ty / bag	
2	B02B-WPJSS-1	-	14.2	600	
3	B03B-WPJSS-1	10.0	19.2	390	
Material and Finish Wafer: Glass-filled PBT, UL94V-0 Post: Copper alloy, copper-undercoated, tin-plated (reflow treatment)					
RoHS compliance This product displays (LF)(SN) on a label.					
<for reference=""> Polarizing key pattern</for>					

Key pattern No.1(Color: Natural): B02B-WPJSS-1

Key pattern No.2(Color: Red):

Key pattern No.3(Color: Blue): B02B-WPJES-3

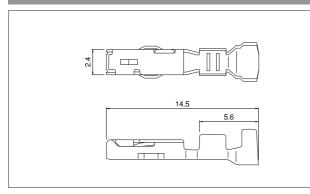
B02B-WPJRS-2

For availability, delivery and minimum order quantity, contact JST.

WPJ CONNECTOR

(Waterproof type)

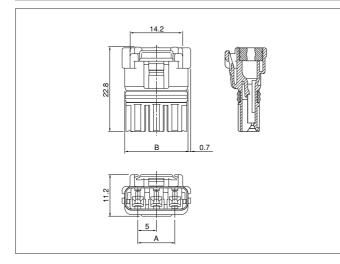
Contact



Model No	Model No. Applicable wire mm ² AWG#		Insulation O.D. (mm)	Other / real	
WOUEI NO.				Q'ty / reel	
SWPJR-21T-M0.5	0.33~0.83 22~18		2.32~2.83	4,500	
Material and Finish					
Copper alloy, tin-plated (reflow treatment)					
RoHS compliance					

ŗ					
	Contact	Crimping		Applicator	
	Contact	machine	Crimp applicator	Dies	Crimp applicator with dies
	SWPJR-21T-M0.5 AP-K		MKS-L	MK/SWPJR/T-21-05	APLMK SWPJR/T21-05
	3WFJH-211-W0.5				

Housing



Receptacle	housing	assembly
------------	---------	----------

Circuits	Model No.	А	В	Q'ty / box
2	02R-WPJV-1-SMM	-	12.1	720
3	03R-WPJV-1-SMM	10.0	17.1	576
Material				

Receptacle housing: Glass-filled PBT, UL94V-0, natural (white)
Seal ring: Silicon, green
Seal rubber plate: Silicon, green

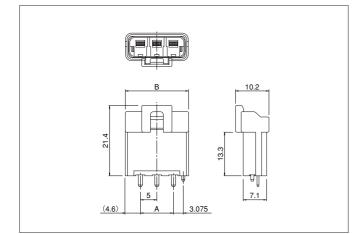
RoHS compliance

<for reference=""></for>	attern	
Key pattern No.1	(Color: Natural):	02R-WPJV-1-SMM
Key pattern No.2	?(Color: Red):	02R-WPJV-2-RMM

Key pattern No.3(Color: Blue): 02R-WPJV-3-EMM

For availability, delivery and minimum order quantity, contact JST.

Header



Circuits	Model No.	A	В	Q'ty / bag	
2	B02B-WPJSS-1	-	14.2	600	
3	B03B-WPJSS-1	10.0	19.2	390	
Material and Finish					
Wafer: Glass-filled PBT, UL94V-0 Post: Copper alloy, copper-undercoated, tin-plated (reflow treatment)					
RoHS compliance This product displays (LF)(SN) on a label.					
For reference. Polorizing law pattern					

<For reference> Polarizing key pattern

si ol lolololoo> i olalizing koy p	allom
Key pattern No.1(Color: Natural):	B02B-WPJSS-1
Key pattern No.2(Color: Red):	B02B-WPJRS-2
Key pattern No.3(Color: Blue):	B02B-WPJES-3

For availability, delivery and minimum order quantity, contact JST.