

Current Transducers HAX 500 to 2500-S

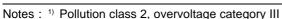
For the electronic measurement of currents: DC, AC, pulsed, mixed, with a galvanic isolation between the primary circuit (high power) and the secondary circuit (electronic circuit).

 $I_{PN} = 500 ... 2500 A$ $V_{OUT} = \pm 4 V$

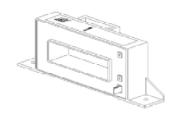




Electrical data					
Primary nomina r.m.s. current $I_{PN}(A)$	Primary current measuring range $\mathbf{I}_{\mathrm{P}}(A)$	Туре			
500 850 1000 1200 1500 2000 2500	± 1500 ± 2550 ± 3000 ± 3600 ± 4500 ± 5500	HAX 500-S HAX 850-S HAX 1000-S HAX 1200-S HAX 1500-S HAX 2000-S HAX 2500-S			
$\begin{array}{c} \mathbf{V}_{\mathbf{C}} \\ \mathbf{I}_{\mathbf{C}} \\ \mathbf{I}_{\mathbf{OC}} \\ \mathbf{V}_{\mathbf{d}} \\ \mathbf{V}_{\mathbf{b}} \\ \mathbf{R}_{\mathbf{IS}} \\ \mathbf{V}_{\mathbf{OUT}} \\ \mathbf{R}_{\mathbf{OUT}} \\ \mathbf{R}_{\mathbf{L}} \end{array}$	Supply voltage (± 5 %) Current consumption Overload capacity R.m.s. voltage for AC isola R.m.s. rated voltage, safe Isolation resistance @ 50 Output voltage @ ± I _{PN} , R _L Output internal resistance Load resistance	e separation 0 VDC = 10 k Ω , \mathbf{T}_{A} = 25°C		± 15 ± 15 30,000 5 500¹¹ > 1000 ± 4V ± 40 100 > 1	V mA At kV V MΩ mV Ω kΩ
Accura	acy - Dynamic perfo	ormance data			
X VOE VOH VOT TCE t di/dt f	Accuracy @ I_{PN} , $T_A = 25^{\circ}$ C Linearity $^{2)}$ (0 $\pm I_{PN}$) Electrical offset voltage, T_{PN} Hysteresis offset voltage after an excursion of 1 x I_{PN} Thermal drift of V_{OE} Thermal drift of the gain (Response time @ 90% of di/dt accurately followed Frequency bandwidth $^{3)}$ (- 2	$_{A}$ = 25°C $\textcircled{0}$ \mathbf{I}_{p} = 0; $\overset{N}{}$ of reading)		< ± 1 < ± 1 % < ± 20 < ± 30 < ± 1 < ± 0.1 < 5 > 50 DC 25	% of I _{PN} mV mV/K %/K μs A/μs kHz
General	data				
T _A T _S m	Ambient operating temperal Ambient storage temperal Mass Min. internal creepage discolation material group Standards 4)	ture	approx.	- 25 + 85 - 25 + 85 450 ≥ 8.5 Illa EN 50178	5°C g mm



- ²⁾ Linearity data exclude the electrical offset.
- ³⁾ Please refer to derating curves in the technical file to avoid excessive core heating at high frequency
- ⁴⁾ Please consult characterisation report for more technical details and application advice.



Features

- Hall effect measuring principle
- Galvanic isolation between primary and secondary circuit
- Isolation voltage 5000 V~
- Low power consumption
- Extended measuring range (3 x I_{PN})
- Package in PBT meets UL 94-V0

Advantages

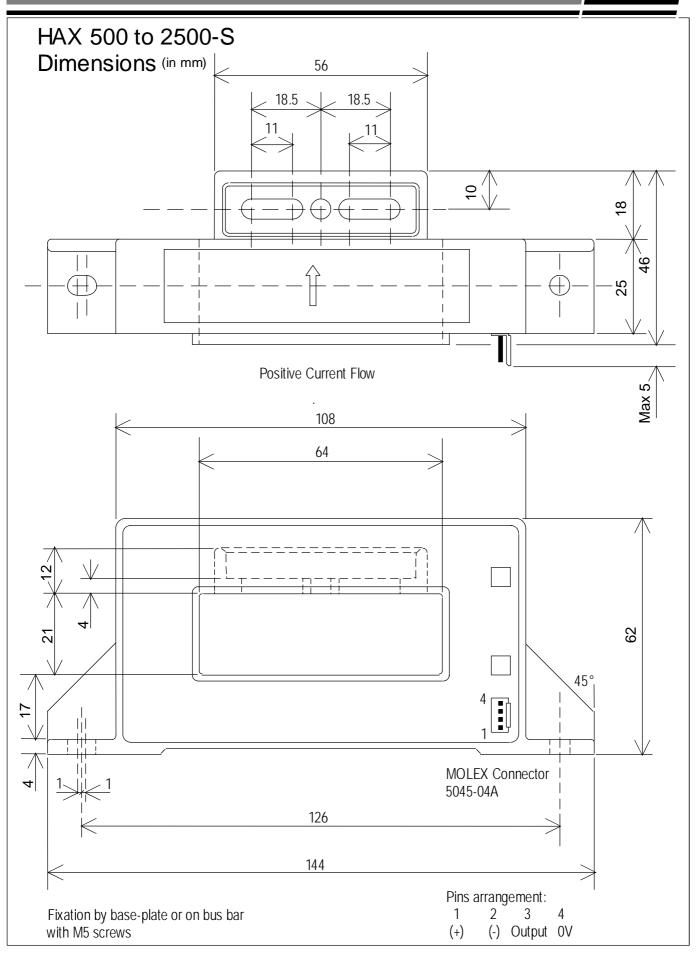
- Easy mounting
- Small size and space savings
- Only one design for wide current ratings range
- High immunity against external interference

Applications

- AC motor speed control
- Battery supplied applications
- Uninterruptible Power Supplies (UPS)
- Power supplies for welding, cable TV and telecommunication applications.

031219/7





LEM reserves the right to change limits and dimensions.