

PRELIMINARY

LOW VOLTAGE VIDEO AMPLIFIER

DESCRIPTION

AA8631 is a low voltage 75 ohm video driver with built-in low pass filter. It supports 3V and 5V operating voltage, and is ideal for video output device, ranging from portable digital still camera and stationary equipment such as DVD player. It incorporates high performance 4-stage LPF which is ideal for removing DAC sampling noise. In addition, ultra-low power consumption is achieved through power saving to under 1uA. It prolongs the battery life of portable device.

FEATURES

- Operating voltage, typical 2.8~5.5V
- Operating temperature range, -40~85 °C
- Current consumption, 9.0mA typical
- Current consumption during power saving, 1.0uA
- High precision voltage gain, 6.0dB +/- 0.3dB
- Built-in high performance 4-stage LPF, 6.75 MHz/ 100KHz Max. +1/-5dB 15 MHz/ 100KHz Typ.-25dB
- Internal clamp, 1.3V
- Ultra small package, SOT-26A
- AC-couple or DC-couple output

- Portable
- Digital camera
- DVD player
- Surveillance



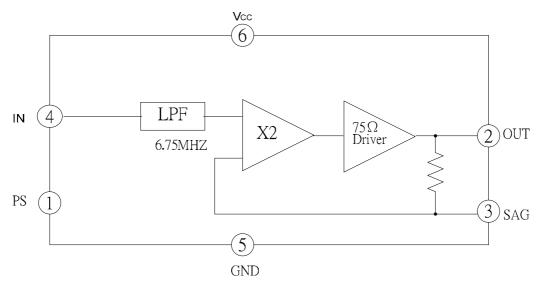
Agamem Microelectronics Inc.



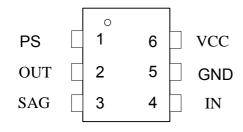
PRELIMINARY

LOW VOLTAGE VIDEO AMPLIFIER

BLOCK DIAGRAM



PIN DESCRIPTIONS



TOP VIEW

PIN NO.	PIN NAME	PIN FUNCTION
1	PS	Output is muted as this pin is set to low
2	OUT	Composite video signal output terminal
3	SAG	SAG correction is to reduce the capacitance of output coupling capacitor
4	IN	Composite video signal input terminal
5	GND	0V power supply
6	VCC	Typical 3V power supply

©Copyright Agamem Microelectronics Inc.



PRELIMINARY

LOW VOLTAGE VIDEO AMPLIFIER

ABSOLUTE MAXIMUM RATINGS

			Ta=25℃
PARAMETER	SYMBOL	RATING	UNIT
Supply Voltage	VCC	8	V
Operating Ambient Temperature	ТА	-40 ~ +80	°C
Storage Temperature	TS	-65 ~ +150	°C

NOTE: Stress above those listed under "Absolute Maximum Rating" may cause permanent damage to the device. This is a stress rating only and functional operation of the device at these or any other conditions above those indicated in the operational section of this specification is not implied. Exposure to absolute maximum rating conditions for the extended periods of time may affect device reliability.

ELECTRICAL CHARACTERISTICS

					-	TA = 25°C,	$V_{\rm CC} = 3V$
SYMBOL			CONDITIONS	LIMITS			UNIT
				MIN	TYP	MAX	
ICC1	Supply current		No signal		9	11	mA
ICC2	Supply current (at power save mode)		No signal, PS: ON			1	uA
IPSH	Power save terminal	Н	1P1N VH=2.8V			360	uA
IPSL	input current	L	1P1N VL=0.2V			18	uA
VPSH	Power Save terminal	Η		2.0		Vcc	V
VPSL	input voltage	L				0.5	V
VIN	Input terminal voltage		4PIN		1.28		V
VOUT	Output terminal voltage		2PIN	0.12		0.35	V
GV	Voltage gain		SIN wave: 1V, f=100kHz	5.7	6.0	6.3	dB
FC1	Frequency characteristic 1		SIN wave: 1V, 6.75MHz/100kHz			-5	dB
FC2	Frequency characteristic 2		SIN wave: 1V, 15MHz/100kHz		-25		dB
DG	Differential gain		Staircase signal 1V		NA		%
DP	Differential phase		Staircase signal 1V		NA		0
SN	S/N		BW: 100k ~ 6MHz		NA		dB

©Copyright Agamem Microelectronics Inc.

3



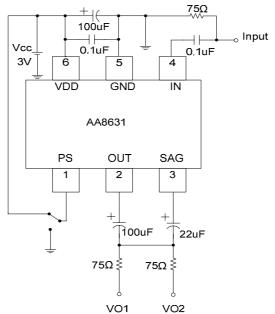
PRELIMINARY

LOW VOLTAGE VIDEO AMPLIFIER

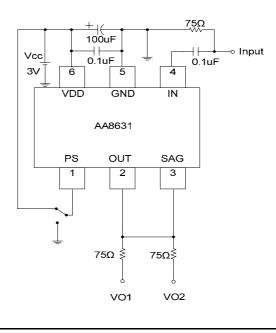
Power Saving MODE

Function	PS
Power Saving	L
Operation	Н
Power Saving	Open

APPLICATION CIRCUIT 1 – AC-COUPLE OUTPUT



■ APPLICATION CIRCUIT 2 – DC-COUPLE OUTPUT



©Copyright Agamem Microelectronics Inc.

4

AGAMEM MICROELECTRONICS INCOPERATION RESERVES THE RIGHT TO MAKE CHANGES WITHOUT FURTHER NOTICE TO ANY PRODUCTS HEREIN TO IMPROVE RELIABILITY, FUNCTION OR DESIGN. AGAMEM DOES NOT ASSUME ANY LIABILITY ARISING OUT OF THE APPLICATION OR USE OF ANY PRODUCTS OR CIRCUIT DESRIBED HEREIN; NEITHER DOES IT CONVEY ANY LICENSE UNDER ITS PATENT RIGHTS, NOR THE RIGHTS OF OTHERS.



Agamem Microelectronics Inc.



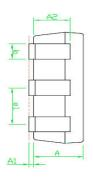
PRELIMINARY

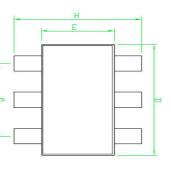
LOW VOLTAGE VIDEO AMPLIFIER

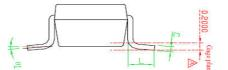
ORDERING INFORMATION

ORDER NO.	PACKAGE	PACKING	ONE REEL Q'TY	MARK CHART
AA8631A	SOT26L	Tape & Reel	3,000ea	8631 XXXA

PACKAGE DIMENSIONS







SYMBOLS	DIMENSIONS IN MILLIMETERS			
STWIDULS	MIN	NOM	MAX	
A	1.00	1.10	1.30	
A1	0.00		0.10	
A2	0.70	0.80	0.90	
В	0.35	0.40	0.50	
С	0.10	0.15	0.25	
D	2.70	2.90	3.10	
E	1.40	1.60	1.80	
е		1.90(TYP)		
Н	2.60	2.80	3.00	
L	0.37			
θ1	1°	5 °	9°	
e1		0.95(TYP)		

NOTES ON USE

- 1. PACKAGE BODY SIZES EXCLUDE MOLD FLAH PROTRUSIONS OR GATE BURRS
- 2. TOLERANCE ±0.1000mm(4mil) UNLESS OTHERWISE
- SPECIFIED 3. COPLANARIT : 0.1000mm
- 4. DIMENSIONL IS MEASURED IN GAGE PLANE

©Copyright Agamem Microelectronics Inc.

AGAMEM MICROELECTRONICS INCOPERATION RESERVES THE RIGHT TO MAKE CHANGES WITHOUT FURTHER NOTICE TO ANY PRODUCTS HEREIN TO IMPROVE RELIABILITY, FUNCTION OR DESIGN. AGAMEM DOES NOT ASSUME ANY LIABILITY ARISING OUT OF THE APPLICATION OR USE OF ANY PRODUCTS OR CIRCUIT DESRIBED HEREIN; NEITHER DOES IT CONVEY ANY LICENSE UNDER ITS PATENT RIGHTS, NOR THE RIGHTS OF OTHERS.