

## Series 181 thru 183 90° Pin-Staked Flex Jumper

#### **FEATURES**

 Combination of Thin, Flexible, Solid Cu Conductors embedded between layers of Tough, Flexible, Flameretardant Insulation

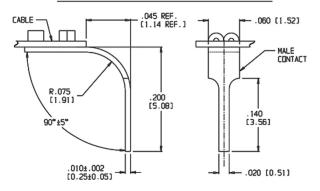
### **GENERAL SPECIFICATIONS**

- STANDARD CABLE INSULATION: White UL VW-1, Style 2643 Flame-retardant Polyester (Mylar) adhesive
- HT CABLE INSULATION: High-temp, Flame-retardant Polyimide (Kapton) with acrylic adhesive
- CABLE CONDUCTORS: Solid Cu with a cross-sectional area equivalent to that of 26-gauge AWG
- FEMALE HOUSING: Black UL 94V-0 glass-filled Stanyl 4/6 Nylon
- CRIMP-ON PINS: Spring-tempered Cu 510
- PIN PLATING: 100μ [2.54μ] min. matte Sn per ASTM B545-97(2004)e1 over 50μ min. Ni per ASTM AMS-QQ-N-290 –OR– 100μ [2.54μ] min. 93/7 Sn/Pb per SAE AMS-P-81728 over 50μ [1.27μ] min. Ni per SAE AMS-QQ-N-290B
- CABLE CURRENT RATING: 3 amps
- CABLE VOLTAGE RATING: 300V
- CABLE DIELECTRIC STRENGTH: 2500V/mil, min. (standard) 4000V/mil. min. (high-temp)
- CABLE INSULATION RESISTANCE: 1000 MΩ min. (standard) 100,000 mΩ (high-temp)
- CONDUCTOR/CONTACT RESISTANCE (avg.):  $20~m\Omega$  initial (max.  $20~m\Omega$  increase) based on a 2" cable at  $20^{\circ}C$
- STD OPERATING TEMPERATURE: -67 to 221°F [-55 to 105°C]
- HT OPERATING TEMPERATURE: -67 to 257°F [-55 to 125°C]
- ACCEPTS LEADS (female housing): 0.024-0.030 [0.61-0.76] square, 0.150 [3.81] long min.

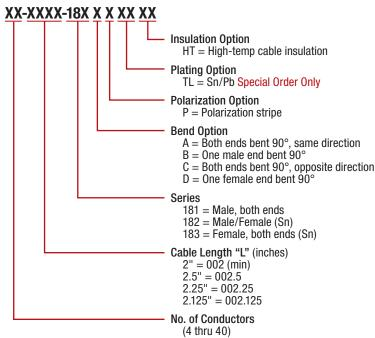
#### **MOUNTING CONSIDERATIONS**

• SUGGESTED PCB HOLE SIZE:  $0.033 \pm 0.002 [0.86 \pm 0.05]$  dia.

### BENT MALE CONTACT DETAIL



#### ORDERING INFORMATION



NOTE: Please contact the factory for price and availability of any high-temp (HT) cable larger than 20 conductors.

ALL DIMENSIONS: INCHES [MILLIMETERS] ALL TOLERANCES:  $\pm 0.005$  [0.13] UNLESS OTHERWISE SPECIFIED MAY SHIP WITH OR WITHOUT POLARIZATION STRIPE UNLESS SPECIFIED CONSULT FACTORY FOR OTHER SIZES AND CONFIGURATIONS

CUSTOMIZATION: ARIES SPECIALIZES IN CUSTOM DESIGN AND PRODUCTION. SPECIAL MATERIALS, PLATINGS, SIZES, AND CONFIGURATIONS CAN BE FURNISHED, DEPENDING ON QUANTITY.

ARIES RESERVES THE RIGHT TO CHANGE PRODUCT GENERAL SPECIFICATIONS WITHOUT NOTICE

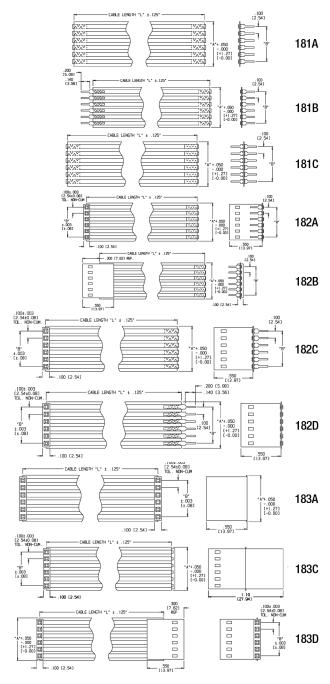
PRINTOUTS OF THIS DOCUMENT MAY BE OUT-OF-DATE AND SHOULD BE CONSIDERED UNCONTROLLED







# Series 181 thru 183 90° Pin-Staked Flex Jumper



"A"= NO. OF CONDUCTORS x 0.100 [2.54]
"B"= (NO. OF CONDUCTORS -1) x 0.100 [2.54]

ALL DIMENSIONS: INCHES [MILLIMETERS] ALL TOLERANCES:  $\pm 0.005$  [0.13] UNLESS OTHERWISE SPECIFIED MAY SHIP WITH OR WITHOUT POLARIZATION STRIPE UNLESS SPECIFIED CONSULT FACTORY FOR OTHER SIZES AND CONFIGURATIONS CUSTOMIZATION: ARIES SPECIALIZES IN CUSTOM DESIGN AND PRODUCTION. SPECIAL MATERIALS, PLATINGS, SIZES, AND CONFIGURATIONS CAN BE FURNISHED, DEPENDING ON QUANTITY.

ARIES RESERVES THE RIGHT TO CHANGE PRODUCT GENERAL SPECIFICATIONS WITHOUT NOTICE

PRINTOUTS OF THIS DOCUMENT MAY BE OUT-OF-DATE AND SHOULD BE CONSIDERED UNCONTROLLED



