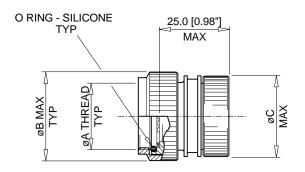
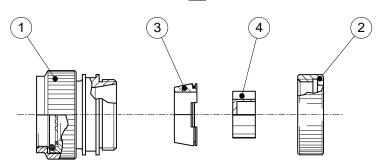
CUSTOMER DRAWING

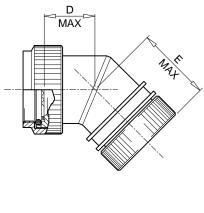
REV: DATE: Sep 24, 2012



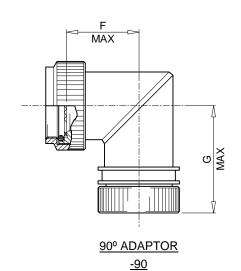
STRAIGHT ADAPTOR

<u>-00</u>









© 2012 Tyco Electronics Corporation, a TE Connectivity Ltd. Company. All Rights reserved.

conne	ectivity	TE Connectivity 300 Constitution Drive Menlo Park, CA 94025	5, USA	HEXASHIELD ADAPTOR FOR CODE 40 CONNECTORS, PLAIN CLAMPING NUT			
UNLESS OTHERWISE SPECIFIED DIMENSIONS ARE IN MILLIMETERS. INCH DIMENSIONS ARE SHOWN IN BRACKETS		TE Connectivity reserves the rany time. Users should evaluate product for their application.		DOCUMENT NO. HEX40-AY-YY-	YY-AYY	/-1-Y	
DRAWN: CRJ	DATE: MAR 00	CAGE CODE: 06090	REVISED PER ECO-12-017034	FILE: hex40_ay_yy_yy_ayy_1_y.doc:	SCALE: NONE	SHEET: 1 OF 3	

CUSTOMER DRAWING

REV:	DATE:		
E	Sep 24, 2012		


KIT DESCRIPTION

ITEM	DESCRIPTION	MATERIAL
1	BODY ASSEMBLY	ALUMINIUM ALLOY
2	CLAMPING NUT - PLAIN	ALUMINIUM ALLOY
3	CONIC RING	ALUMINIUM ALLOY
4	STAR	ALUMINIUM ALLOY

TABLE OF DIMENSIONS

Order Number	Shel	l Size	ØA Thread Class 6H	ØB Max	ØC Max	D Max	E Max	F Max	G Max		rule ntity
Number	Mil.	Com.	Class of I	IVIAX	IVIAX	IVIAX	IVIAX	IVIAX	IVIAX	Std.	Opt.
09	Α	09	M12 x 1	0.75"	0.69"	0.57"	1.00"	0.71"	1.14"	1	-
				[19.0]	[17.5]	[14.5]	[25.5]	[18.0]	[29.0]		
11	В	11	M15 x 1	0.87"	0.85"	0.59"	1.02"	0.77"	1.20"	2	-
				[22.0]	[21.5]	[15.0]	[26.0]	[19.6]	[30.5]		
13	С	13	M18 x 1	1.00"	0.89"	0.63"	1.04"	0.83"	1.26"	3	-
				[25.5]	[22.5]	[16.0]	[26.5]	[21.1]	[32.0]		
15	D	15	M22 x 1	1.20"	1.00"	0.65"	1.08"	0.89"	1.32"	5	-
				[30.5]	[25.5]	[16.5]	[27.5]	[22.6]	[33.5]		
17	Е	17	M25 x 1	1.32"	1.12"	0.67"	1.10"	0.95"	1.38"	6	7
				[33.5]	[28.5]	[17.0]	[28.0]	[24.1]	[35.0]		
19	F	19	M28 x 1	1.46"	1.24"	0.69"	1.12"	1.01"	1.44"	7	-
				[37.0]	[31.5]	[17.5]	[28.5]	[25.7]	[36.5]		
21	G	21	M31 x 1	1.52"	1.38"	0.73"	1.14"	1.08"	1.52"	9	11
				[38.5]	[35.0]	[18.5]	[29.0]	[27.4]	[38.5]		
23	Н	23	M34 x 1	1.65"	1.50"	0.75"	1.18"	1.14"	1.57"	10	13
				[42.0]	[38.0]	[19.1]	[30.0]	[29.0]	[40.0]		
25	J	25	M37 x 1	1.83"	1.61"	0.75"	1.22"	1.20"	1.63"	12	17
				[46.5]	[41.0]	[19.1]	[31.0]	[30.5]	[41.5]		

PART NUMBERING



© 2012 Tyco Electronics Corporation, a TE Connectivity Ltd. Company. All Rights reserved.

con	nectivity	TE Connectivity 300 Constitution Drive Menlo Park, CA 9402		HEXASHIELD ADAPTOR FOR CODE 40 CONNECTORS, PLAIN CLAMPING NUT				
UNLESS OTHERWISE SPECIFIED DIMENSIONS ARE IN MILLIMETERS. INCH DIMENSIONS ARE SHOWN IN BRACKETS		TE Connectivity reserves the any time. Users should evalu product for their application.		DOCUMENT NO. HEX40-AY-YY-	YY-AYY	′-1-Y		
DRAWN: CRJ	DATE: MAR 00	CAGE CODE: 06090	REVISED PER ECO-12-017034	FILE: hex40_ay_yy_yy_ayy_1_y.doc:	SCALE: NONE	SHEET: 2 OF 3		

CUSTOMER DRAWING

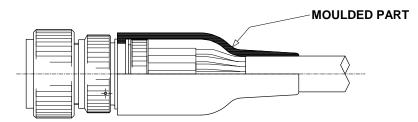
REV:	DATE:
E	Sep 24, 2012

APPLICATION

- These adaptors are designed to be mounted on the following connectors:

MIL-C-38999 Series III and IV

- They are qualified to the Raychem specification RB-114, when installed on metallic Mil-Specification circular connectors only.
- They are designed primarily for open wire bundle installation but are also designed to accept Raychem heat shrink moulded parts where strain relief is required see illustration.



- Use in conjunction with the ferrules HET-A-0XX, which are purchased separately. Refer to HET-A-0XX S.C.D. for relevant selection details.

INSTALLATION

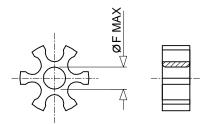
- See Installation Procedure RPIP-696-04.

PACKAGING

- All components are supplied in a plastic bag.

NOTES!

- 1. Item 4 Star is **not** supplied with Hexashield Order Number 09.
- 2. The DS option, illustrated below, is for a Drilled Star that is available on sizes 15 to 25 only. This option is to allow unshielded wires to pass through the assembly.

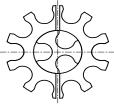


STAR SIZE	15	17	19	21	23	25
ØD MAX	0.12"	0.24"	0.35"	0.47"	0.59"	0.71"
	[3.0]	[6.0"]	[9.0]	[12.0]	[15.0]	[18.0]

3. Where the ferrule quantities required are standard, the item 4 - Star - is also standard. If the optional quantity is selected then 2 items 4 will be supplied - one "split" and the other one standard. See below for illustration.

EXAMPLE: FERRULE QUANTITY CODE -A13

-A13 = -A10 SPLIT STAR + -A3 STANDARD STAR



4. Assembly is to be permanently marked with Code Identity Number and Part Number. (e.g. 06090 HEX40-AB-00-21-A9-1)

© 2012 Tyco Electronics Corporation, a TE Connectivity Ltd. Company. All Rights reserved.

con	nectivity	TE Connectivity 300 Constitution Drive Menlo Park, CA 9402		HEXASHIELD ADAPTOR FOR CODE 40 CONNECTORS, PLAIN CLAMPING NUT			
UNLESS OTHERWI DIMENSIONS ARE I INCH DIMENSIONS BRACKETS	N MILLIMETERS.	METERS. TE Connectivity reserves the right to amend this drawing at		HEX40-AY-YY-YY-AYY-1-Y			
DRAWN: CRJ	DATE: MAR 00	CAGE CODE: 06090	REVISED PER ECO-12-017034	FILE: hex40_ay_yy_yy_ayy_1_y.doc:	SCALE: NONE	SHEET: 3 OF 3	