



- **Base Mounted Shunt** •
- Current Rating 5 to 1200 Amps
- 50mV, 100mV, or Custom Output •
- Standard Tolerance ±0.25% •
- UL Listed
- Manganin Resistive Element
- Common Applications: Solar Generators, Wind Power, Heavy Industry, Electroplating, **Battery Chargers, Mining**

SPECIFICATIONS						
Туре	Rated Current (A)	Operating Current (A)	Resistance (m Ω) 50mV Output	Resistance (m Ω) 100mV Output	Drawing	
RSA-5	5	3.33	10.00	20.00		
RSA-10	10	6.67	5.00	10.00		
RSA-15	15	10	3.333	6.667		
RSA-20	20	13.3	2.500	5.000		
RSA-30	30	20	1.667	3.333		
RSA-50	50	33.3	1.000	2.000	RSA	
RSA-75	75	50	0.667	1.333		
RSA-80	80	53.3	0.625	1.250		
RSA-85	85	56.7	0.588	1.176		
RSA-100	100	66.7	0.500	1.000		
RSA-150	150	100	0.3333	0.6667		
RSB-170	170	113	0.2941	0.5882		
RSB-200	200	133	0.2500	0.5000		
RSB-250	250	166	0.2000	0.4000		
RSB-300	300	200	0.1667	0.3333	DOD	
RSB-400	400	267	0.1250	0.2500	RSB	
RSB-450	450	300	0.1111	0.2222		
RSB-500	500	333	0.1000	0.2000		
RSB-600	600	400	0.0833	0.1667		
RSC-800	800	533	0.0625	0.1250		
RSC-1000	1000	666	0.0500	0.1000	RSC	
RSC-1200	1200	800	0.0417	0.0833		

Riedon Inc. 08/14

300 Cypress Avenue

Alhambra CA 91801 www.riedon.com

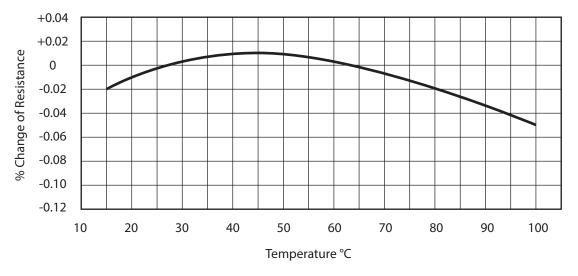
🖀 (626) 284-9901 ≞ (626) 284-1704





SPECIFICATIONS				
Rated Output	50mV, 100mV, Custom			
Voltage Tolerance	±0.25% Standard ±0.1% Available (Contact Factory)			
Operating Temp.	-40°C to +60°C			
Storage Temp.	Storage Temp55°C to 80°C			
Dielectric Strength	750VDC (Terminal Block to Base)			
Materials	Resistance Element: Manganin Terminal Block RSA & RSB: Brass Terminal Block RSC: Copper Hardware: Brass Solder: Lead Free Standard, Lead on Request			
Military Spec	Built to A-A-55524, Commercial Version of MIL-S-61B Calibrated on Certified N.I.S.T Equipment			

Manganin Temperature Coefficient of Resistance ±15 PPM/C



Ordering Information

Part Description: Part Type - Voltage Output (mV) Example: **RSA-100-50**

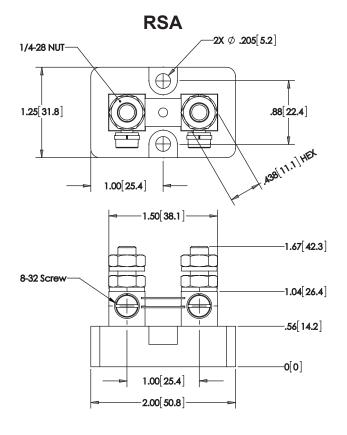
Riedon Inc.	300 Cypress Avenue	Alhambra CA 91801	🕿 (626) 284-9901	🛎 (626) 284-1704
08/14		www.riedon.com		

RS Series

Precision Current / DC Current Shunts

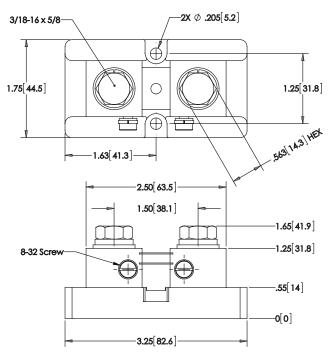


Dimensions

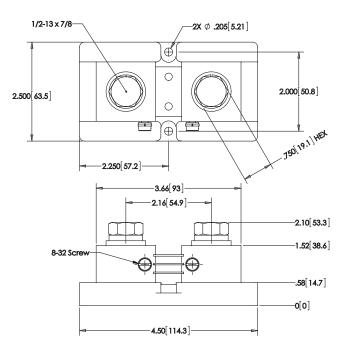


TYPE	TYPE Fastener Torque	
RSA	RSA 3-3.33 ft-lbs (4.1-4.5 Nm)	
RSB	14-15 ft-lbs (19-20 Nm)	0.3 Kg
RSC	32-35 ft-lbs (35-48 Nm)	0.9 Kg
8-32 Output	14-15 in-lbs (1.6-1.7 Nm)	





RSC





TECHNICAL NOTES

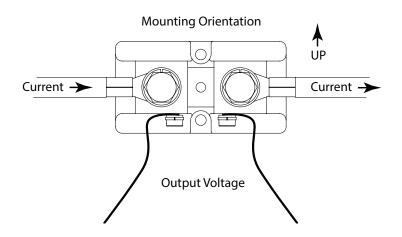
Mounting: Shunts should be mounted with manganin resistive blades in a vertical position in order to promote the free convectional flow of air. If vertical mounting is not practical, forced air cooling or adding heat sinks to the blocks can reduce the operating temperature. The manganin blades must never exceed +145°C, otherwise permanent resistance change may occur.

When current of 100A or greater is passing through the shunt, the major portion of heat generated is dissipated by conduction through the shunt terminal blocks into the connecting buss bar or cable. Therefore it is necessary to insure that good contact is made between the shunt terminal blocks and the conductor terminals and that the conductors have adequate cross section to keep the temperature of the shunt from exceeding 145°C ($125^{\circ}C$ recommended).

If the shunt is mounted in an enclosure, care must be taken to ensure adequate cooling. If the power density is greater than 1/4 watt per square inch of the enclosure surface for all enclosed devices, additional cooling must be supplied in the form of air vents or fans.

Shunts also must be installed in a way that protects them from thermal expansion forces produced from buss bar or short-circuit forces. Flexible wiring may be required in high pulse current, high vibration, or high temperature applications.

Where possible, all shunts should be mounted on the ground side of the circuit. For circuits above 750VDC, RS shunts **must** be mounted on the ground side due to the dielectric strength of the shunt base.



Operating Current Derating: For continuous operation, it is recommended that shunts are not run at more than two thirds (2/3) the rated current under normal conditions per IEEE standards for DC instrument shunts. At ambient temperatures above 40°C, the current must be further derated to prevent damage.

Pulse Operation: Shunts that do not need continuous operation and are only exposed to intermittent pulses can be operated at levels above their rated current for short periods of times. Pulses are limited to the maximum temperature of the blades not exceeding 145°C (125°C recommended). Many variables such as ambient temperature, cross section of the current carrying conductors, and pulse duration make calculating exact values difficult. Shunt size will need to be validated by customer for pulse current and duty cycle on a case by case basis.