3M[™] Four-Wall Header

.100" x .100" Low Profile, SMT Straight, Straight and Rt Angle Through-Hole

D2500 Series



- · Low profile, space saving design
- Center slot polarization designed to prevent misinsertions and reduce insertion time
- Dual slot polarization means broader compatibility with competitive polarization designs (not 6, 8 or 10 pos.)
- Optional retainer clip for locking sockets in place and increasing connection reliability in vibrationprone environments
- High temperature insulator suitable for "no lead" soldering operations
- High temperature insulator in through-hole version suitable for "paste in hole" reflow soldering
- Exposed solder tails (on right angle version) are designed to provide ease of cleaning and help reduce repair costs
- Straight surface mount version available
- RoHS Compliant. See the Regulatory Information Appendix (RIA) in the "RoHS compliance" section of www.3Mconnectors.com for compliance information

Date Modified: June 13, 2012

TS-2244-G Sheet 1 of 5

Physical

Insulator

Material: High Temp Glass Filled Polyester (PCT)

Flammability: UL 94V-0

Color: Black (PCT)

Contact Material: Brass

Plating

Underplating: $50-100 \mu$ " [1.25μ m] Ni Wiping Area: 10μ " [0.25μ m] Gold

Solder Tails: $40 - 120 \mu$ " [$1-3 \mu$ m] Matte Tin

Marking: 3M Logo, Part Identification Number and Orientation Triangle

Electrical

Current Rating: 5.00 A, 1 Contact Powered

3.00 A, 6 Contacts Powered 1.75 A, All Contacts Powered

Rating Conditions: EIA-364-070 Method 2, 30°C maximum temperature rise, 20% derated. Reference appropriate 3M Product Specification for detailed

current derating curves.

Insulation Resistance: $>1 \times 10^{9} \Omega$ at 500 V_{DC} Withstanding Voltage: $1,000 \text{ V}_{RMS}$ at Sea Level

Environmental

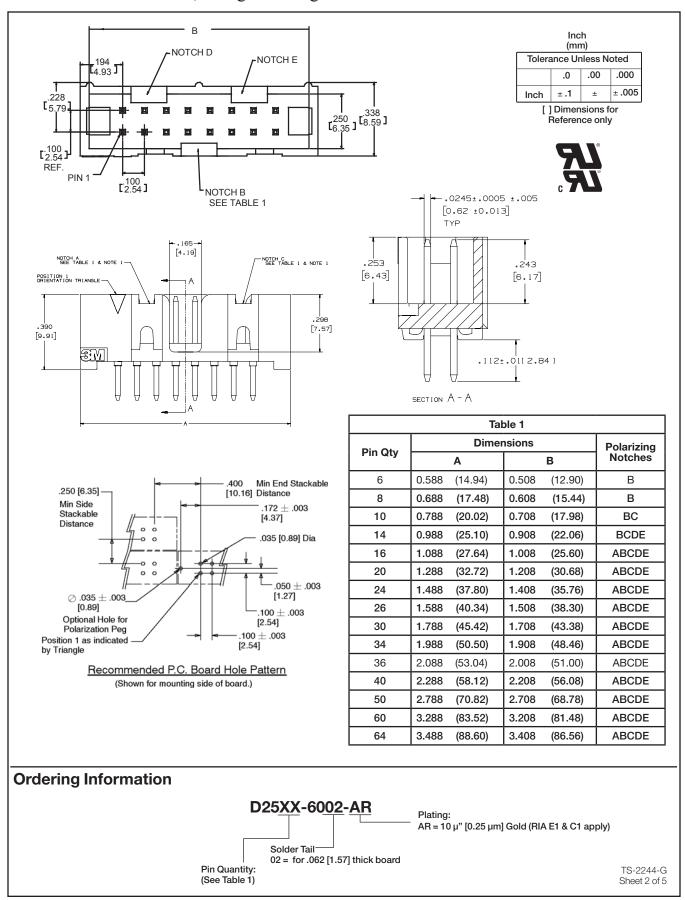
Temperature Rating: -55°C to +105°C

Process Rating: 260°C single pass (profile per J-STD-020C)

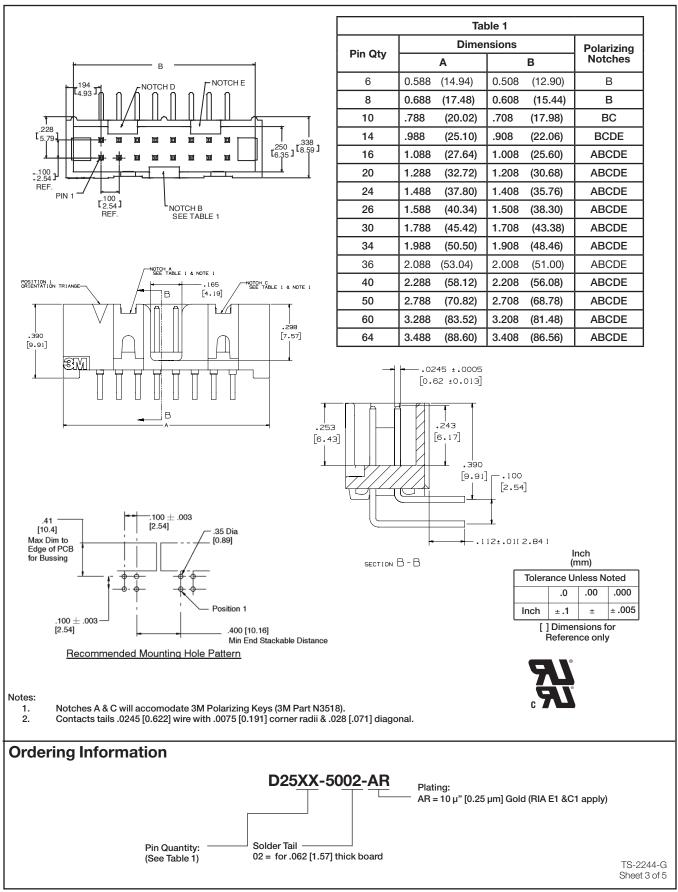
Moisture Sensitivity Level: 1 (per J-STD-020C)

UL File No.: E68080

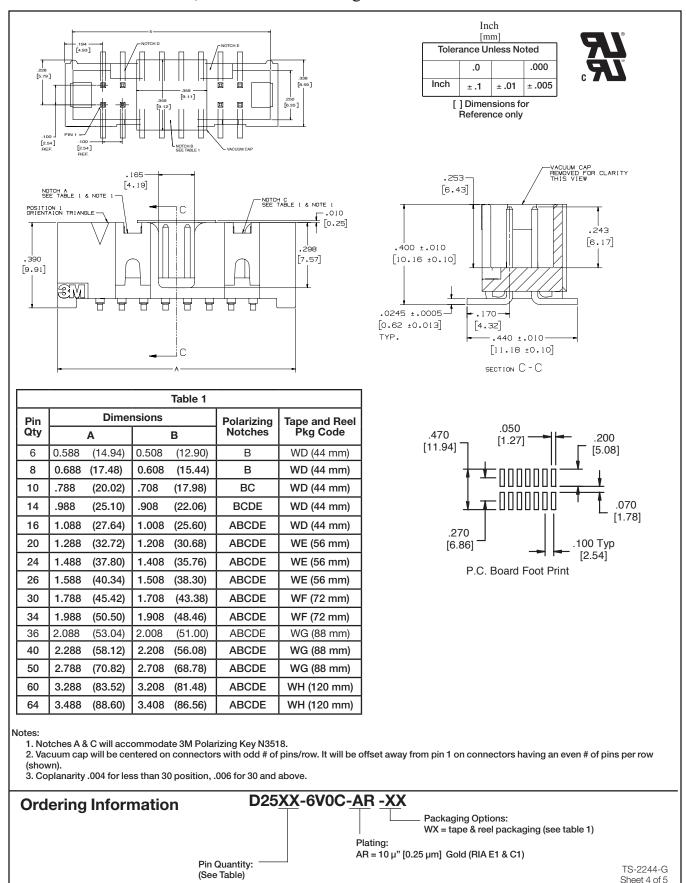
.100" x .100" Low Profile, Straight Through-Hole



.100" x .100" Low Profile, Right Angle Through-Hole

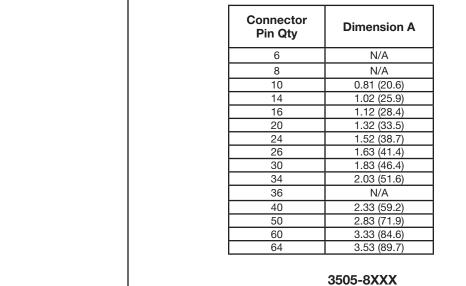


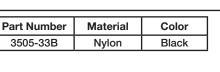
.100" x .100" Low Profile, Surface Mount Straight

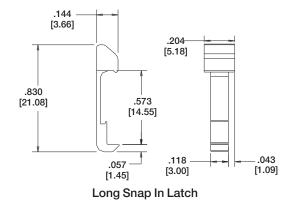


Connector Pin Count:

.100" x .100" Low Profile, Accessories



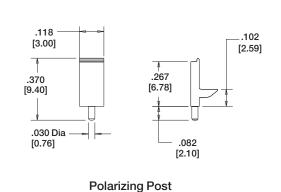


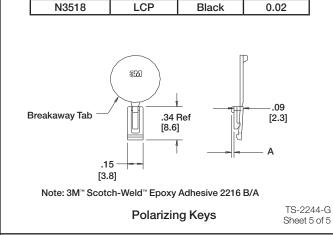


Note: Latches not compatible with reflow soldering. For reflow soldering, attach latches after soldering.

	(See Table)	
Clip Height Co 0 = .31 [7.9] fo W/O S 1 = .53 [13.5] i with Strain	or Sockets train Relief for Sockets	
Α		
Maximum Uncoated Area (On both edges)	11 [2.8]	
Tuna O		
.2±.1		
Alternate Uncoated Area	Clip Height Code	
Short/Long Socket Retainer Clip		

Part Number	Material	Color
3201-3	PCT	Black





Material

Part Number

Color

Dim A

Important Notice All statements, technical information, and recommendations related to 3M's products are based on information believed to be reliable, but the accuracy or completeness is not guaranteed. Before using this product, you must evaluate it and determine if it is suitable for your intended application. You assume all risks and liability associated with such use. Any statements related to the product which are not contained in 3M's current publications, or any contrary statements contained on your purchase order shall have no force or effect unless expressly agreed upon, in writing, by an authorized officer of 3M. Warranty; Limited Remedy; Limited Liability. This product will be free from defects in material and manufacture for a period of one (1) year from the time of purchase. 3M MAKES NO OTHER WARRANTIES INCLUDING, BUT NOT LIMITED TO, ANY IMPLIED WARRANTY OF MERCHANTABILITY OR FITNESS FOR A PARTICULAR PURPOSE. If this product is defective within the warranty period stated above, your exclusive remedy shall be, at 3M's option, to replace or repair the 3M product or refund the purchase price of the 3M product. Except

the legal theory asserted.

6801 River Place Blvd. Austin, TX 78726-9000

www.3m.com/interconnects

1-800-225-5373

U.S.A.

3M Electronics Solutions Division

where prohibited by law, 3M will not be liable for any indirect, special, incidental or consequential loss or damage arising from this 3M product, regardless of