5 Volt-Surface Mount **Monolithic Amplifier**

DC-7 GHz

Product Features

- Gain, 15 dB typ. at 100 MHz
- High Pout, P1dB 20 dBm typ.
- High IP3, 40 dBm typ. at 100 MHz
- Ruggedized design
- Fixed 5V operation
- Unconditionally stable
- Excellent ESD Protection
- Transient protected, US patent 6,943,629

Typical Applications

- · Base station infrastructure
- Portable Wireless
- CATV & DBS
- MMDS & Wireless LAN
- LTE

General Description



GVA-82+

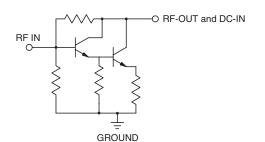
CASE STYLE: DE782 PRICE: \$1.82 ea. QTY. (25)

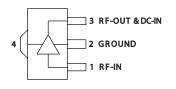
+ RoHS compliant in accordance with EU Directive (2002/95/EC)

The +Suffix has been added in order to identify RoHS Compliance. See our web site for RoHS Compliance methodologies and qualifications.

GVA-82+ (RoHS compliant) is a wideband amplifier offering high dynamic range. Lead finish is SnAgNi. It has repeatable performance from lot to lot and is enclosed in a SOT-89 package. It uses patented Transient Protected Darlington configuration and is fabricated using InGaP HBT technology.

simplified schematic and pin description





Function	Pin Number	Description	
RF IN	1	RF input pin. This pin requires the use of an external DC blocking capacitor chosen for the frequency of operation.	
RF-OUT and DC-IN	F-OUT and DC-IN 3 RF output and bias pin. DC voltage is present on this pin; therefore a DC capacitor is necessary for proper operation. An RF choke is needed to f without loss of RF signal due to the bias connection, as shown in "Recorr Application Circuit", Fig. 2		
GND	2,4	Connections to ground. Use via holes as shown in "Suggested Layout for PCB Design" to reduce ground path inductance for best performance.	





090325 Page 1 of 5

P.O. Box 350166, Brooklyn, New York 11235-0003 (718) 934-4500 Fax (718) 332-4661 For detailed performance specs & shopping online see Mini-Circuits web site GVA.82+ ED-12353A/2 The Design Engineers Search Engine Provides ACTUAL Data Instantly From MINI-CIRCUITS At: www.minicircuits.com

IF/RF MICROWAVE COMPONENTS

Electrical Specifications⁽¹⁾ at 25°C and 5V unless noted

	Condition	Min.	Тур.	Max.	Units
	(GHz)				
requency Range ⁽²⁾		DC		7	GHz
Gain	0.1	13.7	15.3	16.8	dB
	1.0	10.0	14.9	15.0	
	2.0	12.2	13.8	15.2	
	3.0 4.0	9.8	12.5 11.7	13.0	
	6.0	5.0	10.6	13.0	
	7.0		9.9		
Magnitude of Gain Variation versus Temperature ⁽³⁾	0.1		0.0002		dB/°C
values are negative)	1.0		0.0012		
	2.0		0.0020	0.005	
	3.0		0.0027		
	4.0		0.0037		
	6.0		0.0062		
	7.0		0.0108		
nput Return Loss	0.1		35.0		dB
	1.0		24.0		
	2.0	14.0	18.5		
	3.0		15.9		
	4.0		15.8		
	6.0		19.7		
	7.0		14.4		٩D
Dutput Return Loss	0.1		17.7 15.7		dB
	2.0	9.0	12.3		
	3.0	0.0	10.8		
	4.0		10.0		
	6.0		10.9		
	7.0		10.5		
Reverse Isolation	2.0		23.6		dB
Dutput Power @1 dB compression	0.1	18.0	20.1		dBm
	1.0	18.0	20.1		
	2.0	18.0	20.6		
	3.0		20.6		
	4.0		20.2		
	6.0		18.2		
	7.0		18.2		
Output IP3	0.1		40.3		dBm
	1.0	24.0	38.0		
	2.0 3.0	34.0	36.0 34.3		
	4.0		34.3		
	6.0		31.0		
	7.0		30.9		
Noise Figure	0.1		6.5	8.0	dB
NOISE I IGUIE	1.0		6.6	0.0	
	2.0		6.6	8.2	
	3.0		6.8		
	4.0		6.9		
	6.0		7.5		
	7.0		8.2		
	2.0		100		psec
roup Delay		4.8	5.0	5.2	V
					-
evice Operating Voltage		90	106	120	mA
Vevice Operating Voltage				120	1
aroup Delay Device Operating Voltage Device Operating Current Device Current Variation vs. Temperature Device Current Variation vs Voltage			106 70.5 0.038	120	mA μΑ/°C mA/m\

⁽¹⁾ Measured on Mini-Circuits test board TB-313. See Characterization Test Circuit (Fig. 1)
⁽²⁾ Guaranteed specification DC*-7 GHz. *Low frequency cut off determined by external coupling capacitors and RF Choke (RFC).

(3) (Gain at 85°C, Gain at -45°C)/130





P.O. Box 350166, Brooklyn, New York 11235-0003 (718) 934-4500 Fax (718) 332-4661 For detailed performance specs & shopping online see Mini-Circuits web site The Design Engineers Search Engine Provides ACTUAL Data Instantly From MINI-CIRCUITS At: www.minicircuits.com

Absolute Maximum Ratings

Parameter	Ratings		
Operating Temperature (ground lead)	-40°C to 85°C		
Storage Temperature	-65°C to 150°C		
Operating Current at 5V	160mA		
Power Dissipation	0.84W		
Input Power	20 dBm		
DC Voltage on Pin 3	5.8V		

Note:

Permanent damage may occur if any of these limits are exceeded. Electrical maximum ratings are not intended for continuous normal operation.

Characterization Test Circuit

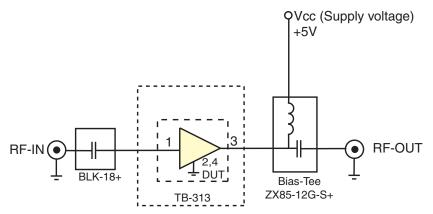


Fig 1. Block Diagram of Test Circuit used for characterization. (DUT soldered on Mini-Circuits Test Board TB-313) Gain, Output power at 1dB compression (P1 dB) and output IP3 (OIP3) are measured using R&S Network Analyzer ZVA-24. Noise Figure measured using Agilent's N5242A PNA-X microwave network analyzer.

Conditions:

1. Gain and Return loss: Pin= -25dBm

2. Output IP3 (OIP3): Two tones, spaced 1 MHz apart, 0 dBm/tone at output.





GVA-82+

P.O. Box 350166, Brooklyn, New York 11235-0003 (718) 934-4500 Fax (718) 332-4661 For detailed performance specs & shopping online see Mini-Circuits web site 🏹 The Design Engineers Search Engine Provides ACTUAL Data Instantly From MINI-CIRCUITS At: www.minicircuits.com

Product Marking



Additional Detailed Technical Information Additional information is available on our web site. To access this information enter the model number on our web site home page. Performance data, graphs, s-parameter (S2P FILES) data set (.zip file) Case Style: DF782 (SOT 89) Plastic package, exposed paddle, lead finish: tin/silver/nickel Tape & Reel: F55 Suggested Layout for PCB Design: PL-255 Evaluation Board: TB-410-82+

Environmental Ratings: ENV08T1

Recommended Application Circuit

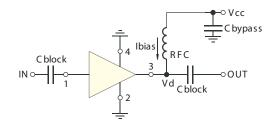


Fig 2. Test Board includes case, connectors, and components soldered to PCB





P.O. Box 350166, Brooklyn, New York 11235-0003 (718) 934-4500 Fax (718) 332-4661 For detailed performance specs & shopping online see Mini-Circuits web site

IF/RF MICROWAVE COMPONENTS



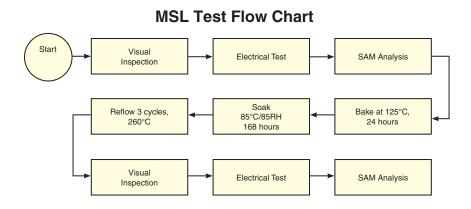
ESD Rating

Human Body Model (HBM): Class 1C (1000v to < 2000v) in accordance with ANSI/ESD STM 5.1 - 2001

Machine Model (MM): Class M2 (100V to < 200V) in accordance with ANSI/ESD STM 5.2 - 1999

MSL Rating

Moisture Sensitivity: MSL1 in accordance with IPC/JEDECJ-STD-020D







P.O. Box 350166, Brooklyn, New York 11235-0003 (718) 934-4500 Fax (718) 332-4661 For detailed performance specs & shopping online see Mini-Circuits web site

IF/RF MICROWAVE COMPONENTS