SynJet® Wall Wash Cooler 82W

SynJet cooling provides the most reliable thermal management solution available. This LED cooler has been developed by Nuventix for cooling wall wash and rectangular track modules and arrays.

- Cools up to 82 W4
- Reliable 100K Hours Lifetime
- **Energy Efficient**

- 5 Yr Warranty
- Small Form Factor
- Quiet Acoustics



Specifications¹

Thermal & Acoustic

| SynJet Setting ² | Оs-а ³ Al | TDP ⁴ (W) ΔT = 30° / 40°C | SPL (dBA) ⁵ | Wire Connections | |
|-----------------------------|-------------------------|---|---------------------------|---|--------------------|
| Mid Performance | 0.54 | 56 / 74 | 25 | Red to +VDC Black & Blue to Ground | +VDC GND |
| Standard Performance | 0.58 | 52 / 69 | 22 | Red to +VDC Black only to Ground | +VDC |
| Silent Performance | 0.68 | 44 / 59 | 19 | Red to +VDC Black & Purple to Ground | +VDC GND |
| PWM at 100% duty cycle | 0.49 | 61 / 82 | 28 | Red to +VDC Black only to Ground Blue to PWM Signal | +VDC GND PWM |
| Heatsink Only (30W) | 1.2 | 25 / 33 | N/A | N/A | N/A |

Electrical

| Licciiicai | | | | | | | | | | |
|-----------------------------|------------------|---------------------------|------|-------|--------------|---------------------------|------|------|-------|--------------|
| 2 | Voltage | Current (mA) ⁶ | | V | Voltage | Current (mA) ⁶ | | | | |
| SynJet Setting ² | (VDC) +/- 10% | lmin | lavg | lpeak | Pavg (mW) | (VDC) +/- 10% | Imin | lavg | lpeak | Pavg (mW) |
| Mid | | | 120 | 240 | 600 | 12 | 10 | 67 | 134 | 800 |
| Standard | | 20 | 80 | 160 | 400 | | | 50 | 100 | 600 |
| Silent | 5 | | 60 | 120 | 300 | | | 40 | 80 | 480 |
| PWM at 100% duty cycle | | | 160 | 320 | 800 | | | 82 | 164 | 980 |

Environmental

| All Settings | Min | Max | Units | Conditions |
|-----------------------------|-----|------|-------|------------------------------------|
| Operating Temperature | -40 | 70 | °C | Air temperature surrounding cooler |
| Storage Temperature | -50 | 75 | °C | Air temperature surrounding cooler |
| Storage Altitude | | 15K | m | Above sea level |
| Operating Relative Humidity | 5 | 95 | % | Non-condensing |
| Weight | | 400 | g | SynJet with AI heat sink |
| Reliability | | 100K | hrs | L10 @ 60°C |
| Regulatory Compliance | | | | RoHS, UL, FCC Part 15 Class B, CE |

Mechanical

⁶ The SynJet has a time varying current. The current waveform is sinusoidal and the average current (lavg) is used to calculate the average power consumption (Pavg) at nominal input voltage (VDC). See the Electrical section in the Product Design Guide for a detailed explanation.



¹ All values are typical at 25°C unless otherwise stated.

² The Level Select model should be used for discrete performance settings. Follow the instructions in the Product Design Guide for adjusting settings.

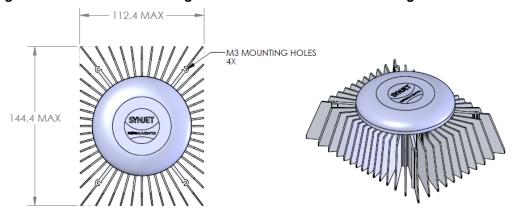
³ Thermal resistance values are given as reference only and are measured in free air without airflow obstructions. Thermal resistance is measured from the bottom middle of the heat sink to ambient air measured at the inlet to the SynJet, with a heat source at least 15cm² using the 60 W reference heat sink. Actual thermal performance may vary by application and final product design should be tested to assure proper thermal performance.

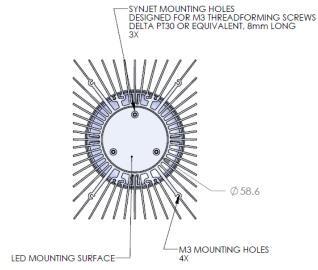
Thermal Design Power is based on a 30°C or 40°C temperature rise of heat sink mounting surface above ambient temperature around cooler.

⁵ Sound Pressure Level is measured at 1 meter distance per ISO 7779.

PRODUCT DATASHEET

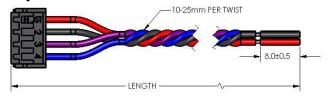
SynJet Cooling Solution shown with Configurable heat sink – Round Mounting Plate





All dimensions are nominal and in mm unless otherwise stated. See product drawings for more detail.

SynJet Wire Harness



Connector Pinout

| Pin | Wire Color | Symbol | Description |
|-----|------------|--------|---|
| 1 | Red | +VDC | 5 V or 12 V depending on model |
| 2 | Black | GND | Ground |
| 3 | Purple | CTRL2 | Input for Level Select model Status signal for PWM model |
| 4 | Blue | CTRL1 | Input for Level Select model PWM input for PWM model |

- 58.0 -42.0 -

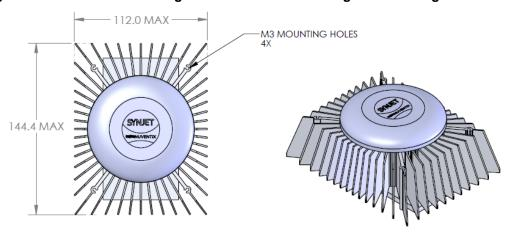
IMPORTANT: SynJets should be completely wired to the power supply before the power supply is energized. The power supply should be turned off before the SynJet Cooler is disconnected. SynJet Coolers are not designed for "hot swap" or "hot plug" applications.

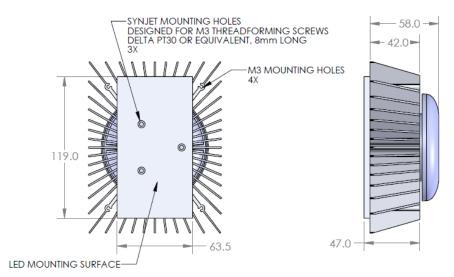
Part Numbers

| Part Number | Description | Notes |
|-----------------|---|---|
| NX200100 | SynJet, ZFlow 90, Level Select, 5V, Black | Configurable to discrete performance settings |
| NX200101 | SynJet, ZFlow 90, PWM, 5V, Black | Use with PWM input to control performance setting |
| NX200102 | SynJet, ZFlow 90, Level Select, 12V, Black | Configurable to discrete performance settings |
| NX200103 | SynJet, ZFlow 90, PWM, 12V, Black | Use with PWM input to control performance setting |
| NX300132 | Heatsink, 82W, Wall Washer, Configurable, Black, Round Mounting Plate, Al insert | Contact sales for other heatsink options |
| NX300143 | Heatsink, 82W, Wall Washer, Bridgelux RS, Tridonic Linear, Black, Round Mounting Plate, Al insert | Contact sales for other heatsink options |
| NX300144 | Heatsink, 82W, Wall Washer, Citizen CLL050, Philips SLM, Black, Round Mounting Plate, Al insert | Contact sales for other heatsink options |
| NX300145 | Heatsink, 82W, Wall Washer, Fortimo HBMt, Zhaga B4 LES1, LES2, LES3, Black, Round Mounting Plate, Al insert | Contact sales for other heatsink options |
| WALLS-C4150-001 | Wire Harness, 4-Wire, 150 mm Length | Contact sales for other wire harness options |
| WALLS-C4600-001 | Wire Harness, 4-Wire, 600 mm Length | Contact sales for other wire harness options |

PRODUCT DATASHEET

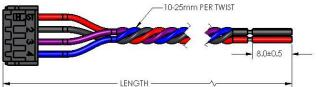
SynJet Cooling Solution shown with Configurable heat sink – Rectangular Mounting Plate





All dimensions are nominal and in mm unless otherwise stated. See product drawings for more detail.

SynJet Wire Harness



Connector Pinout

| Pin | Wire Color | Symbol | Description |
|-----|------------|--------|--|
| 1 | Red | +VDC | 5 V or 12 V depending on model |
| 2 | Black | GND | Ground |
| 3 | Purple | CTRL2 | Input for Level Select model Status signal for PWM model |
| 4 | Blue | CTRL1 | Input for Level Select model PWM input for PWM model |

IMPORTANT: SynJets should be completely wired to the power supply before the power supply is energized. The power supply should be turned off before the SynJet Cooler is disconnected. SynJet Coolers are not designed for "hot swap" or "hot plug" applications.

Part Numbers

| i dit Nambers | | | | | | |
|-----------------|---|---|--|--|--|--|
| Part Number | Description | Notes | | | | |
| NX200100 | SynJet, ZFlow 90, Level Select, 5V, Black | Configurable to discrete performance settings | | | | |
| NX200101 | SynJet, ZFlow 90, PWM, 5V, Black | Use with PWM input to control performance setting | | | | |
| NX200102 | SynJet, ZFlow 90, Level Select, 12V, Black | Configurable to discrete performance settings | | | | |
| NX200103 | SynJet, ZFlow 90, PWM, 12V, Black | Use with PWM input to control performance setting | | | | |
| NX300134 | Heatsink, 82W, Wall Washer, Configurable, Black, Rectangular Mounting Plate, Al insert | Contact sales for other heatsink options | | | | |
| NX300146 | Heatsink, 82W, Wall Washer, Fortimo HBM, Xicato XLM, Black, Rectangular Mounting Plate, Al insert | Contact sales for other heatsink options | | | | |
| WALLS-C4150-001 | Wire Harness, 4-Wire, 150 mm Length | Contact sales for other wire harness options | | | | |
| WALLS-C4600-001 | Wire Harness, 4-Wire, 600 mm Length | Contact sales for other wire harness options | | | | |

Nuventix reserves the right to make changes to the products or information contained herein without notice. No liability is assumed as a result of their use or applications. For additional information, please contact Nuventix directly.

