

ADSL Transformer

P5342

Features

- * Lead-free (Pb-free)
- * RoHS compliant
- * Low Distortion
- * IEC 60950 and UL 60950 certified
- * UL Recognized Component
- * Supplementary Insulation
- * Industry Standard Footprint

Applications

* ADSL over ISDN (Annex B)

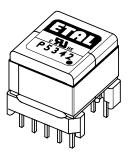
DESCRIPTION

P5342 is a low distortion transformer for ADSL over ISDN (Annex B) applications.

P5342 is certified to IEC 60950 and UL 60950 for supplementary insulation for a primary circuit, 250V working voltage. P5342 is a UL Recognized Component and is supported by an IEC CB Test Certificate. The part is completely lead-free, compliant with RoHS Directive 2002/95/EC, and suitable for lead-free and conventional processing.

The safety system yields very low transformer parasitics, ensuring that P5342 exhibits excellent frequency response and balance; in combination with its good harmonic distortion performance, P5342 is ideally suited to low cost yet demanding ADSL applications.







SPECIFICATIONS

Electrical

Typical values at $T = 25^{\circ}C$, unless otherwise stated.

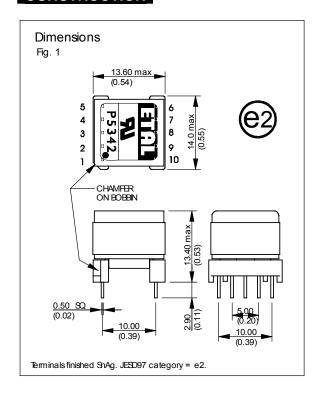
Parameter	Conditions	Min	Тур	Max	Units
Inductance	10kHz 100mV 1-4 (link 2-3)	0.38	0.40	0.42	mH
Leakage inductance	100kHz, 100mV, 1-4 (link 2-3; link 7, 8, 9, 10)	-	4	8	μH
Interwinding capacitance	100kHz 100mV 1-10 (link 2, 3; link 8, 9)	-	-	30	pF
DC resistance	1-4 (link 2-3) 10-7 (link 8-9)	- -	- -	1.40 0.30	Ω Ω
Turns ratio	1-4: 10-7 (link 3, 2; link 8,9)	1.96	2.00	2.04	-
Voltage isolation (1)	50Hz DC (1, 2, 3, 4 : 7, 8, 9, 10)	2.12 3.0	-	-	kVrms kV
Operating range: Functional Storage	Ambient temperature	-40 -40	- -	+85 +85	°C

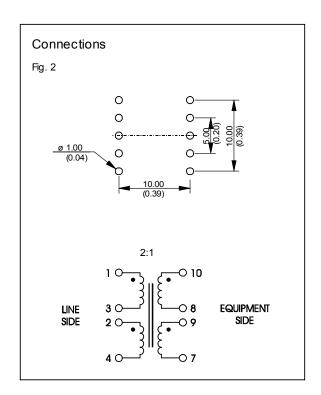
Notes

1. Components are 100% tested at 3.25kV



CONSTRUCTION





Dimensions shown are in millimetres (inches).

SAFETY

Constructed in accordance with IEC 60950-1, EN 60950-1 and UL 60950-1, supplementary insulation, 250V maximum working voltage, flammability class V-0.

ABSOLUTE MAXIMUM RATINGS

(Ratings of components independent of circuit).

Short term isolation voltage (1s) 2.12kVrms, 3.0kVDC

Storage temperature -40°C to +85°C

Terminal temperature (10s) 260°C

ETALDOC 849/3 Page 3 of 4 June 2005



CERTIFICATION

Certified under the IEC CB scheme to IEC 60950:1999 (IEC CB Test Certificate No. GB637W) sub-sections 1.5, 2.9, 2.10.3.1, 2.10.3.2, 2.10.4, 2.10.5, 2.10.5.2, 2.10.5.4, 4.5, 4.7.3, 4.7.3.1, 4.7.3.4, (class V-0) and 5.2, for a maximum working voltage of 250Vrms, nominal mains supply voltage not exceeding 300Vrms and a maximum operating temperature of +85°C in Pollution Degree 2 environments, supplementary insulation for a primary circuit.

Recognized under the Component Recognition Program of Underwriters Laboratories Inc. to US and Canadian requirements CAN/CSA C22.2 No. 60950-1-03/UL60950-1, First Edition, based on IEC 60950-1, First Edition, maximum working voltage 250Vrms, Pollution Degree 2, supplementary insulation for a primary circuit.

UL File number E203175

Additionally, Profec Technologies certifies all transformers as providing voltage isolation of 2.12kVrms, 3kV DC minimum. All shipments are supported by a Certificate of Conformity to current applicable safety standards

COPYRIGHT

ETAL and P5342 are Trade Marks of Profec Technologies Ltd.

The Trade Mark ETAL is registered at the UK Trade Marks Registry.

Profec Technologies Ltd. is the owner of the design right under the Copyright Designs and Patents Act 1988 and no rights or licences are hereby granted or implied to any third party.

© 2000-2005 Profec Technologies Ltd. Reproduction prohibited.







ETAL Group Oy, Kuormatie 14, FIN-03101, Nummela Telephone: +358 (0)20 7500 330 Fax: +358 (0)20 7500 333 Website: www.etalgroup.com Email: etalgroup@egruppen.com