	REVISIONS						
REV	DESCRIPTION	DATE	ISSUED BY				
-	ISSUE 1		/				
A	REVISIED OPERATING TEMP ON PAGE 4.	07/02/02	RJ				
	OVP FOR 48V ON PAGE 2.						
	REMOTE ON/OFF ON PAGE 2.						
В	CHANGED CN4 ON PAGE 5	07/12/02	RJ				
C	CHANGED D (MODELS – H & J ON PAGE 4	11/20/03	JC				
D	REVISED NOTE D. FOR –H &J: SWITCHED WITH & WITHOUT COVER	06/26/06	YS				
	TEMPS						

FILE NAME: CAD1:MSWORD:PA211242.DOC	SCALE: NONE	REV: D	SH 1 OF 7		
TITLE: OVS-U (UNIVERSAL INPUT) SERIES SPECIFICATION	DOCUMENT NUMBER: P-A2-11242				
TAMURA CORPORATION OF AMERICA	PREPARED BY:	K. BRENNAN	06/26/06		
43352 BUSINESS PARK DRIVE • TEMECULA • CA • 92590	ENGINEERING:	M. PITCHAI	06/26/06		
TEL: (951) 699-1270 • FAX: 9516769482	APPROVED:	Y. SEKIGUCHI	06/26/06		

PROPRIETARY NOTICE: THIS DRAWING PRINT OR DOCUMENT AND SUBJECT MATTER DISCLOSED HEREIN ARE PROPRIETARY ITEMS TO WHICH TAMURA RETAINS THE EXCLUSIVE RIGHT OF DISSEMINATION, REPRODUCTION, MANUFACTURE AND SALE. THIS DRAWING, PRINT OR DOCUMENT IS SUBMITTED IN CONFIDENCE FOR CONSIDERATION BY THE RECIPIENT ALONE UNLESS PERMISSION FOR FURTHER DISCLOSURE IS EXPRESSLY GRANTED IN WRITING.

FILE NAME: CAD1:MSWORD:PA211242.DOC	SCALE: NONE REV: D DATE: 06/26/06 SH 2 OF 7					
(18) Remote ON/OFF Control	Built-in F, G, H and J Series, 300uA MIN < 1V for inhibit, > 4.5V (or open) for ON					
(17) Remote/Local Sensing	Built-in					
(16) Temperature Coefficient	±0.03% per deg. C MAX					
(15) Output Voltage Stability	\pm 0.1% MAX for 8 hours after 20 minute warm-up					
(14) Overshoot	No overshoot during turn ON/OFF					
(13) Leakage Current	0.75mA rms MAX					
	5V output 5.7 - 6.7V 12V output 14.25 - 15.75V 15V output 17.25 - 18.75V 24/28V output 31.0 - 34.5V 48V output 54.0 - 62.0V					
(12) OverVoltage Protection	120% TYP of rated load, fold-back limiting type 3V output 3.8 - 4.6V					
(10) Efficiency(11) Overload Protection	70% MIN at nominal line and rated load					
(9) Output Voltage Rise Time	100msec MAX, from 10% to 90% of rated output voltage					
	under 50 - 100% load change					
(8) Output Transient Response	1msec MAX over ±2% of rated voltage					
(7) Hold-up Time	28, 48V output 240mVp-p MAX					
(6) Output Ripple and Noise	3/5 - 15V output 75mVp-p MAX — 24V output 120mVp-p MAX — DC to 20MHz BW					
(5) Load Regulation	$\pm0.5\%$ MAX from no load to full rated load					
(4) Line Regulation	$\pm0.5\%$ MAX under specified input range					
(3) DC Output Adjustment Range	± 10% MIN 24V output: 22.8V to 29.2V					
(2) Input Surge Current	35A MAX for E Series at nominal line (115/230V) cold start 30A MAX for F to J Series at nominal line (115/230V) cold start					
DC Input Voltage Range	DC115 - 372VE Series DC230 - 372VF to J Series with JW1 open					
(1) AC Input Voltage Rating	AC100 - 230V, 50/60Hz (47 - 63Hz) AC90 - 264VE Series AC90 - 132VAC / AC180 - 264VF to J Series (Automatic voltage selection)					

FILE NAME: CADI:MSWORD:PA211242.DOC	SCALE: NONE	REV: D	DA1E:00/20/00	SH Z OF 7
TAMURA CORPORATION OF AMERICA	TITLE: OVS-U (UNIVERSAL INPUT) SERIES			
43352 BUSINESS PARK DRIVE • TEMECULA • CA • 92590 TEL: (951) 699-1270 • FAX: 9516769482	DOCUMENT NUMBER: P-A2-11242			

19) AC Power Fail Signal Built-in on 5V output models only, other voltages optional Power Good Logic "0" Power Fail Logic "1", 5msec MIN pulse width, output 4.5V ±5% Current sharing capability available by using CS terminal and external circuit 20) Current Sharing 21) Surge Voltage Test Meets IEEE587 C62.41 test method with no damage to power supply 22) Withstand Voltage AC 3KV (Input - Output), AC 1.5KV (Input - Chassis ground) 50Mohm MIN DC500V (Input - Output) 23) Insulation Resistance 24) Part Number Description $OVS - \Box \Box \Box - \underline{U} \Box$ Model No. Series Name U: No cover (Standard) UC: With cover (Option)

Case size

Output voltage

CASE SIZE	MODEL	VOLTS	AMPS
	OVS-5E-UC	5	0-10
	OVS-12E-UC	12	0-5
E	OVS-15E-UC	15	0-4
	OVS-24E-UC	24	0-2.5
	OVS-48E-UC	48	0-1.2
	OVS-5F-UC	3.2 *	2-20 *
		5 *	0-20 *
	OVS-12F-UC	12	0-10
F	OVS-15F-UC	15	0-8
	OVS-24F-UC	24 *	0-5 *
		28 *	0-3.8 *
	OVS-48F-UC	48	0-2.3
	OVS-5G-UC	3.2 *	3-30 *
		5 *	0-30 *
	OVS-12G-UC	12	0-15
G	OVS-15G-UC	15	0-12
	OVS-24G-UC	24 *	0-8 *
		28 *	0-6 *
	OVS-48G-UC	48	0-3.7
	OVS-5H-UC	3.2 *	4.5-45 *
		5 *	0-45 *
	OVS-12H-UC	12	0-22
Н	OVS-15H-UC	15	0-18
	OVS-24H-UC	24 *	0-12 *
		28 *	0-9.2 *
	OVS-48H-UC	48	0-5.5
	OVS-5J-UC	3.2 *	6-60 *
		5 *	0-60 *
	OVS-12J-UC	12	0-30
J	OVS-15J-UC	15	0-25
	OVS-24J-UC	24 *	0-16 *
		28 *	0-12.2 *
	OVS-48J-UC	48	0-7.3

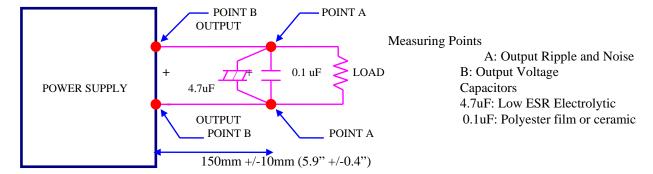
* INDICATES A DUAL RATING

FILE NAME: CAD1:MSWORD:PA211242.DOC	SCALE: NONE	REV: D	DATE: 06/26/06	SH 3 OF 7
TAMURA CORPORATION OF AMERICA	TITLE: OVS-U (UNIVERSAL INPUT) SERIES			
43352 BUSINESS PARK DRIVE • TEMECULA • CA • 92590 TEL: (951) 699-1270 • FAX: 9516769482	DOCUMENT NUM		-11242	

Note 2. Output voltage to be measured at output terminals, Points B as shown below.

Note 3. OVS-5*-U has a dual rating of 3.2V and 5V. The unit is shipped from the factory set to 5V. To obtain 3.2V, the unit must be modified according to the instructions.

Note 4. OVS-24*-U has a dual rating of 24V and 28V. The unit is shipped from the factory set to 24V. To obtain 28V, customer must readjust the output voltage potentiometer.



B. Safety

Meets UL1950, C22.2 No. 234, EN60950, VDE0805

C. EMI

Meets FCC20780 Part 15J Class B
Class A
VDE 0871 Class B
Class A
Class A
Class A
Class A
VCC1 Class 2
Class 1
Class B
C, F Series
C, H, J Series
C, H, J Series
C, H, J Series

Note 1. Models OVS-48E-UC and -48F-UC meet Class A for FCC and VDE and meet Class 1 with VCC1

D. Environmental

(1) Operating Temperature

MODELS -E, F & G:

0 to +40 deg. C with cover, 0 to +50 deg. C without cover* In either case, the temperature at the center portion on the side of the chassis should be +60 deg. C MAX.

For operation above +40 with cover (+50 deg. C without cover) derate linearly to 50% load at +55 deg. C with cover (+65 deg. C without cover). In either case, the temperature at the center portion on the side of the chassis should be +70 deg. C MAX.

* Ambient temperature to be measured at 1" above the main transformer.

MODELS -H & J:

0 to +40 deg. C with cover, 0 to +50 deg. C without cover*

In either case, the temperature at the center portion on the side of the chassis should be +60 deg. C MAX.

For operation above +40 deg. C without cover (+50 deg. C with cover)

derate linearly to 50% load at +55 deg. C without cover (+65 deg. C with cover).

In either case, the temperature at the center portion on the side of the chassis should be +70 deg. C MAX.

*Ambient temperature to be measured at 1" above the main transformer

(2) Storage Temperature -20 to +85 deg. C

FILE NAME: CAD1:MSWORD:PA211242.DOC				SH 4 OF 7
TAMURA CORPORATION OF AMERICA	TITLE: OVS-U (UNIVERSAL OUTPUT) SERIES			
43352 BUSINESS PARK DRIVE • TEMECULA • CA • 92590 TEL: (951) 699-1270 • FAX: 9516769482	DOCUMENT NUM	BER: P-A2-1	1242	

(3) Operating Humidity 10 - 90% RH, non condensing

(4) Storage Humidity 10 - 95%, non condensing

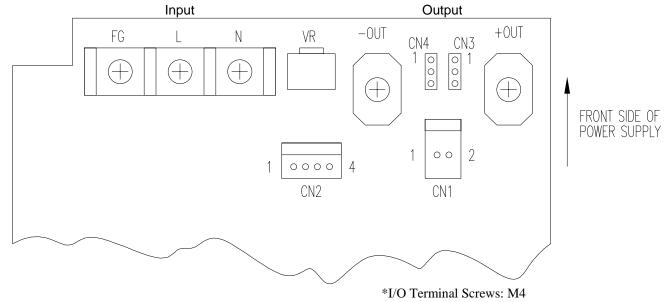
(5) Vibration 10 - 55Hz, 2G (All axis, 1 hour)

(6) Shock 20msec, 20G (All axis, 3X ea.)

E. Power Factor Correction

Use Tamura Part Number PFC-500 as an external active filter power supply for OVS-E through J Series

F. Input and Output terminals



CN1 (Remote sense) Pin Assignment

#1 pin +Sense #2 pin -Sense

CN2 (Input / Output Signal) Pin Assignment

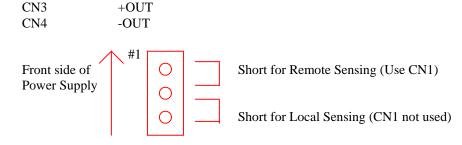
#1 pin CS (Current sharing, external circuit required)

#2 pin AC Power Fail signal output (+5V only, other voltages optional)

#3 pin SG (Signal Ground)

#4 pin Remote ON/OFF (not available on E Series)

CN3, CN4 Jumper Tip Position



CN1 Part No: 5273-02A/Molex

Mating Part No: 5195-02 or 5239-02/Molex

FILE NAME: CAD1:MSWORD:PA2112421.DOC	SCALE: NONE	REV: D	DATE: 06/26/06	SH 5 OF 7
TAMURA CORPORATION OF AMERICA	TITLE: OVS-U (UNIVERSAL OUTPUT) SERIES SPECIFICATION			
43352 BUSINESS PARK DRIVE • TEMECULA • CA • 92590 TEL: (951) 699-1270 • FAX: 9516769482	DOCUMENT NUMBE	ER: P-A2-11 2	242	

CN2 Part No: 5045-03A/Molex ---- E Series

5045-04A/Molex ----F through J Series

Mating Part No: 5102-03 or 5051-03/Molex ---- E Series

5012-04 or 5051-04/Molex ----F through J Series

CN3, 4 Part No: 5548-03A/Molex **Tip Part No:** 90059-0013/Molex

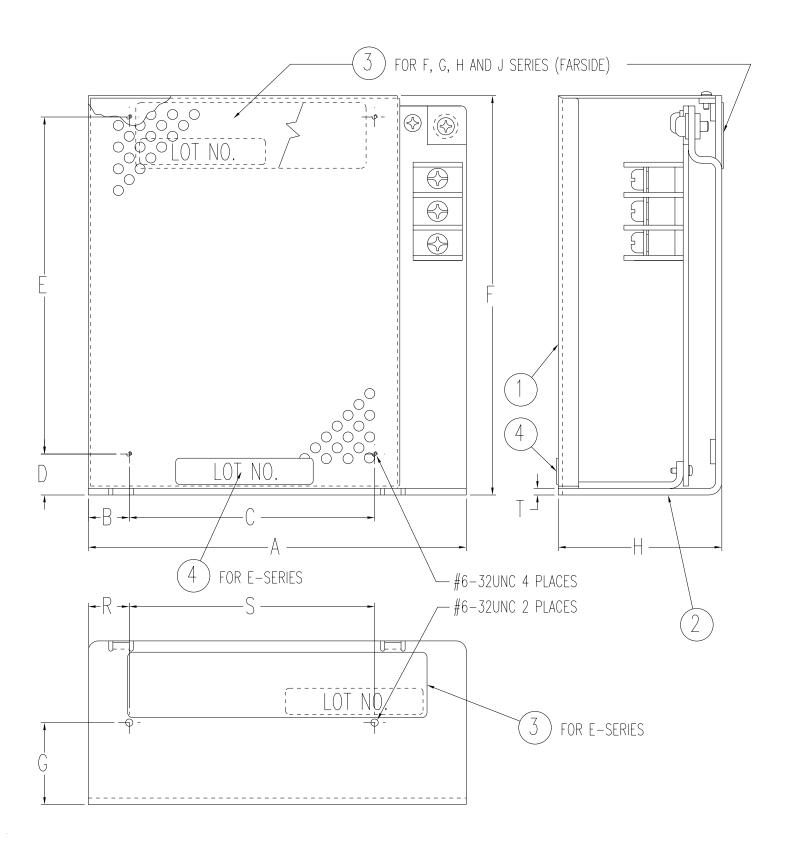
G. Mechanical Specifications dimensions shown in mm (inches). See sheet 7 for drawing representations

MODEL	A	В	С	D	Е	F	G	Н	R	S	T
OVS-E	117.3	12.7	76.29	12.7	104.6	124	25.4	50.8	12.7	76.2	2.00
OVS-E	(4.62)	(0.50)	(3.00)	(0.50)	(4.12)	(4.88)	(1.00)	(2.00)	(0.50)	(3.00)	(0.079)
OVS-F	180.3	38.1	114.3	12.7	104.6	124	30.2	60.2	38.1	114.3	2.00
О 42-г	(7.10)	(1.50)	(4.50)	(0.50)	(4.12)	(4.88)	(1.19)	(2.37)	(1.50)	(4.50)	(0.079)
OVS-G	218.4	12.7	177.8	12.7	104.6	124	30.2	60.2	12.7	177.8	2.00
042-0	(8.60)	(0.50)	(7.00)	(0.50)	(4.12)	(4.88)	(1.19)	(2.37)	(0.50)	(7.00)	(0.079)
OVS-H	269.2	12.7	228.6	12.7	104.6	124	33.3	66.0	12.7	228.6	3.00
Ovs-n	(10.60)	(0.50)	(9.00)	(0.50)	(4.12)	(4.88)	(1.31)	(2.60)	(0.50)	(9.00)	(0.116)
OVS-J	304.8	12.7	254	12.7	104.6	124	34.8	69.9	12.7	279.4	3.00
0 4 2 - 3	(12.00)	(0.50)	(10.00)	(0.50)	(4.12)	(4.88)	(1.37)	(2.75)	(0.50)	(11.00)	(0.118)
TOLERANCES	±1.016	±0.508	±0.254	±0.508	±0.254	±1.016	±0.508	±1.016	±0.508	±0.254	N/A
TOLERANCES	(± 0.04)	(± 0.02)	(± 0.01)	(± 0.02)	(± 0.01)	(± 0.04)	(± 0.02)	(± 0.04)	(± 0.02)	(± 0.01)	

Material List

ITEM#	PART NAME	QTY	MATERIAL
1	CHASSIS	1	ALUMINUM SHEET
2	COVER	1	ALUMINUM SHEET
3	LABEL	1	PAPER
4	LABEL	1	PAPER

FILE NAME: CAD1:MSWORD:PA211242.DOC	SCALE: NONE	REV: D	DATE: 06/26/06	SH 6 OF 7
TAMURA CORPORATION OF AMERICA	TITLE: OVS-U (UNIVERSAL OUTPUT) SERIES			
43352 BUSINESS PARK DRIVE • TEMECULA • CA • 92590 TEL: (951) 699-1270 • FAX: 9516769482	DOCUMENT NUM	MBER: P-A2-11 2	242	



FILE NAME: CAD1:MSWORD:PA211242.DOC	SCALE: NONE	REV: D	DATE: 06/26/06	SH 7 OF 7
TAMURA CORPORATION OF AMERICA	TITLE: OVS-U (UNIVERSAL OUTPUT) SERIES SPECIFICATION			
43352 BUSINESS PARK DRIVE • TEMECULA • CA • 92590 TEL: (951) 699-1270 • FAX: 9516769482	DOCUMENT NUMB	ER: P-A2-11 2	242	