


286/346 Series Flip-Top Shock-Safe Panel Mount Fuse Holders









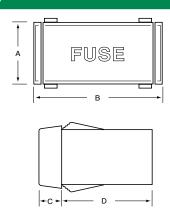


Agency Approvals


Agency	Agency File Number
71 .	E14721
(7316

^{*} Ensure that proper fuse re-rating is factored in fuseholder selection.

Dimensions



Recomended Mounting Hole



Product Characteristics

Compatible Fuses	For 3AG, 3AB, 5×20mm, or 2AG Fuses					
Features	Shock-Safe design eliminates any possibility of electrical shock, per IEC Standards IEC 60127-6.					
reatures	 Fuse carrier holds spare fuse for fast, easy fuse replacement and convenient servicing. 					
	Low profile design					
Electrical	Rating: See TABLE. Insulation Resistance:10,000 megohm minimum at 500 VDC. Contact Resistance: Less than 0.01 ohm.					
Mounting	Snap-in mounting. No hardware required. Panel thickness range: .032" through .125".					
Molded Parts	Thermoplastic (UL94 V-0) black standard (other colors available as special).					
Fuse Carrier	Spring-loaded. Unlocks with a press of the finger. Locks into place to prevent accidental circuit interruption. Permanently attached to fuseholder body to prevent loss. Extracts fuse from live terminals. Holds spare fuse.					
Terminals	Copper alloy, tin plate. Accepts quick-connect or solder.					
Ambient Temperature	-40°C to +85°C.					
Vibration	10-55-10 Hz at .06" double amplitude (Method 201, MIL-STD-202).					

Additional Information



Datasheet 286 Series



Datasheet 346 Series



Resources 286 Series



Resources 346 Series



Samples 286 Series



Samples 346 Series

Ordering Information

Catalog Number	Fuse Size	Q.C. Terminals	Max. Amps At 250V.	Α	В	С	D	E +.005"/000"	F +.005"/000"
346 877	3AG	.250" × .032" .072" Dia. Hole	15	.75"	1.5"	.27"	1.04"	.688"	1.445"
286 677	5 × 20mm	.187" × .032" .055" Dia. Hole	10	.70"	1.03"	.26"	.94"	.625"	.953"
286 377	2AG	.110" × .020" .048" Dia. Hole	10	.61"	.85"	.20"	.87"	.550"	.775"