
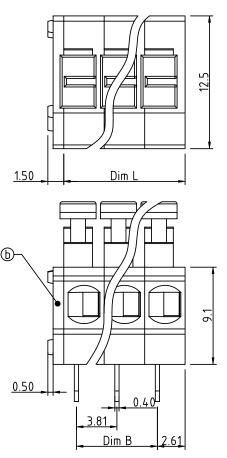


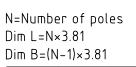
1

2

FC

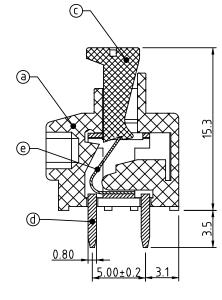




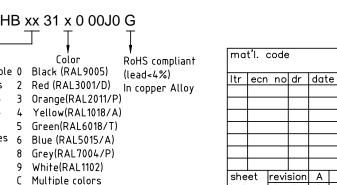


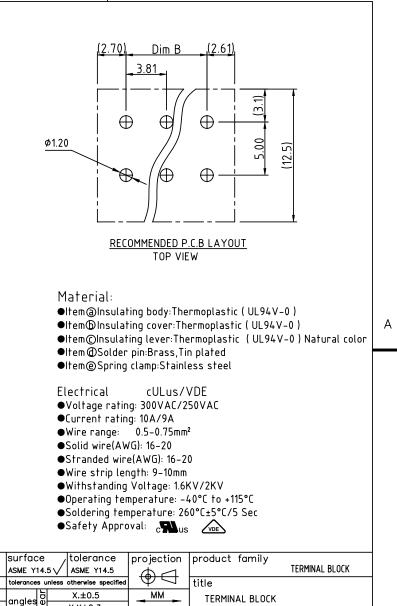
Poles	Dim L	Dim B
2-6p	±0.20	±0.15
7-12p	±0.30	±0.25
13-18p	±0.40	±0.35
19-24p	±0.45	±0.40

1



PART NO.: HB xx 31 x 0 00J0 G Color End stackable 0 Black (RAL9005) No. of poles 2 Red (RAL3001/D) 02 2 poles 3 Orange(RAL2011/P) 03 3 poles 4 Yellow(RAL1018/A) 5 Green(RAL6018/T) 24 24 poles 6 Blue (RAL5015/A)





В

form: A4mmXLc

2

PDS: Rev :A 3

EVIN ZHONG

EVIN ZHONG

HANKE FENG

SHI JUN

X*±1*

dr

engr

chr

appd

Irevision

sheet

index

Α

1

X.X±0.3

X.XX±0.1

052614

052614

052614

052614

scale

FC

¥

STATUS:Released

dwg no

type

SPRING CLAMP, 180D WIRE INLET

HBxx31x000J0G

Printed: Jul 18, 2014

A₄

В

sheet 1 of 1 size

CUSTOMER Drawing