

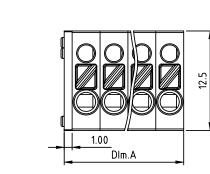
1

2

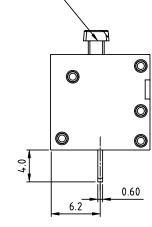
FCIconnect.com

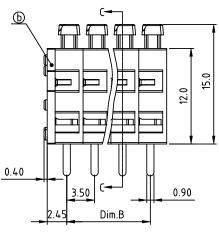
FC

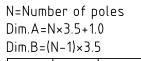
PRODUCT NUMBER	PITCH
HXxx21x100J0G	3.50 mm



The color of lever is consistent with body's

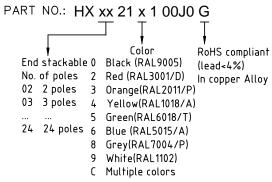


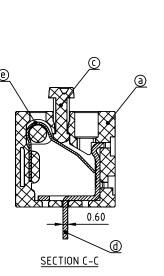


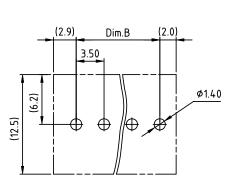


Poles	Dim.A	Dim.B	
2-6p	±0.20	±0.15	
7-12p	±0.25	±0.20	
13-18p	±0.30	±0.25	
19-24p	±0.40	±0.30	

1







RECOMMENDED P.C.B LAYOUT TOP VIEW

Material:

● Item@Terminal housing:Thermoplastic (UL94V-0)

А

В

- Item@Terminal cover:Thermoplastic (UL94V-0)
- Item(c) Lever: Thermoplastic (UL94V-0)
- Item@Solder pin: Brass,Tin plated
- Item@Spring clamp: Stainless steel

Electrica cULus

- Voltage rating: AC 300V • Current rating: 10A Wire range:
- Solid wire(AWG): 16-26
- Stranded wire(AWG): 16-26
- Wire strip length: 7-8mm
- Withstanding Voltage: 1.6KV
- Operating temperature: -40°C to +115°C
- Soldering temperature: 260°C±5°C/5 Sec
- •Safety Approval: character

mat'l. code			surface / tolerance						pro	ject	ion	pro	duct	far	nily									
						ASME	Y14.	5√	ASME	E Y14	.5				TERMINAL BLOCK									
ltr	ecn	no	dr	dat	е	tolera	nces u	inless	otherw	ise sp	ecified	ף ן	95	コ	title									
						anal	ear		X.±	0.5		MM			TERMINAL BLOCK									
						land			X.X±	:0.3				SPRING CLAMP,90D WIRE INLET										
						X•Ŧ	1.		X.XX:	±0.1		sca	le							CT,B				
						dr EVIN ZHONG			052	052614				dwg	, no			s	heet	1 (of 1	size		
						engr	EVIN				ONG 052614		C	, Ī	ΗXxx21x100J0G						A4			
						chr	HAN				052614			FÇj			r						A4	
							Sł	SHI JUN		052614			~		typ	е				CUST	OMEF	≀ Dra	wing	
she	et	revi	sion	A																				
ind	ex	she	et	1																				
	PDS: Rev :A 3 STAT								ATU	S:Re	leas	ed		Pri	intec	l: Ji	ul 22	2, 4 0	14					

В

А

2