# HF series Hall effect joysticks



The HF joystick is a contactless, multi-axes controller providing long life finger positioning control. Featuring non-contact Hall effect technology while utilizing minimal mounting depth, the HF joystick is designed for applications requiring enduring accuracy and precision. Available with several ergonomic handles and in single, dual or triple axes configurations, ideal applications include CCTV control, robotics, medical devices, and audio video production consoles.



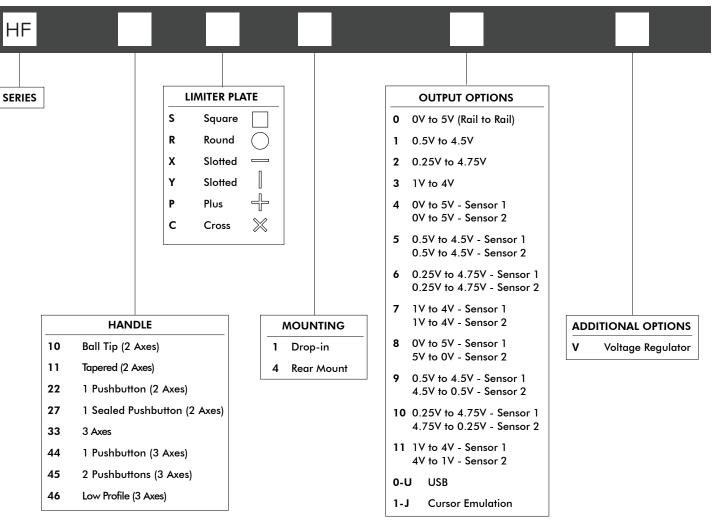
### **KEY FEATURES**

- Connectorized housing
- □ Shallow mounting depth <1.00″
- □ 1, 2 and 3 axes configurations
- □ High voltage, 24V supply option
- □ USB 1.1 HID interface option



## Hall effect joysticks

OPTION SELECTION



### NOTES

 The HF Series joysticks are supplied with a Hirose DF11-12DP-2DS9(24) connector (male receptacle). (Fig 1) Standard cable available. Please request at order entry. Cable connector (female socket) is Hirose DF11-12DS-2C. (Fig 2) Connector specifications: 12 position 2mm pitch dual row (2x6) pin header.

WIRE COLOR	DESCRIPTION
Black	Ground
Red	Power
Blue/White	X-Axis (Dual Output)
Blue	X-Axis
Yellow/Black	Y-Axis (Dual Output)
Yellow	Y-Axis
Green/Black	Z-Axis (Dual Output)
Green	Z-Axis
Orange	Button 1
White	Button Common
Violet	Button 2





2. Dual Decode cannot be used with USB or Voltage Regulator.

### Up to IP68 available.

Mounting accessories. Standard hardware includes: gasket, clamping ring, and four 40-3/4Phil Ph MS SS screws.

Hall effect joysticks

SPECIFICATIONS

Break Out Force		1.3N (0.3lbf)	
Operating Force	_	2.8N (0.63lbf)	
Maximum Applied Force	_	200N (45.00lbf)	
Mechanical Angle of Movement		36° (18° from center)	
Expected Life	_	5 million	
Material	_	Glass filled nylon	
Package Size		5.75" x 4.50" x 3.25"	
Lever Action	-	Single spring, omnidirectional	
	MECHANIC	CAL (FOR Z AXIS)	
Break Out Torque	_	0.09N·m (0.80lbf·in)	
Operating Torque	_	0.121N·m(1.07lbf·in)	
Maximum Allowable Torque	-	0.150N·m(1.33lbf·in)	
Mechanical Angle	-	80° (40° from center)	
Handle Action	-	Spring centering, rotational	
Expected Life	_	5 million	
	ENVIROI	NMENTAL	
Operating Temperature	-	-25°C to 85°C (-13°F to 185°F)	
Storage Temperature	-	-40°C to 85°C (-40°F to 185°F)	
Sealing (IP)	-	Up to IP68*	
EMC Immunity Level (V/M)	-	EN61000-4-3	
EMC Emissions Level	-	EN61000-6-3:2001	
ESD	_	EN61000-4-2	
	ELEC	TRICAL	
Sensor	-	Hall effect	
Resolution	-	1.22mV	
Supply Voltage Operating	-	5VDC±0.01VDC	
Reverse Polarity Max	_	-10VDC	
Overvoltage Max	-	20VDC	
Output Voltage	_	See options	
Output Impedance	_	2Ω	
Return to Center Voltage (No Load)	-	±200mV	
Error signal	-	1.0%	

NOTES:

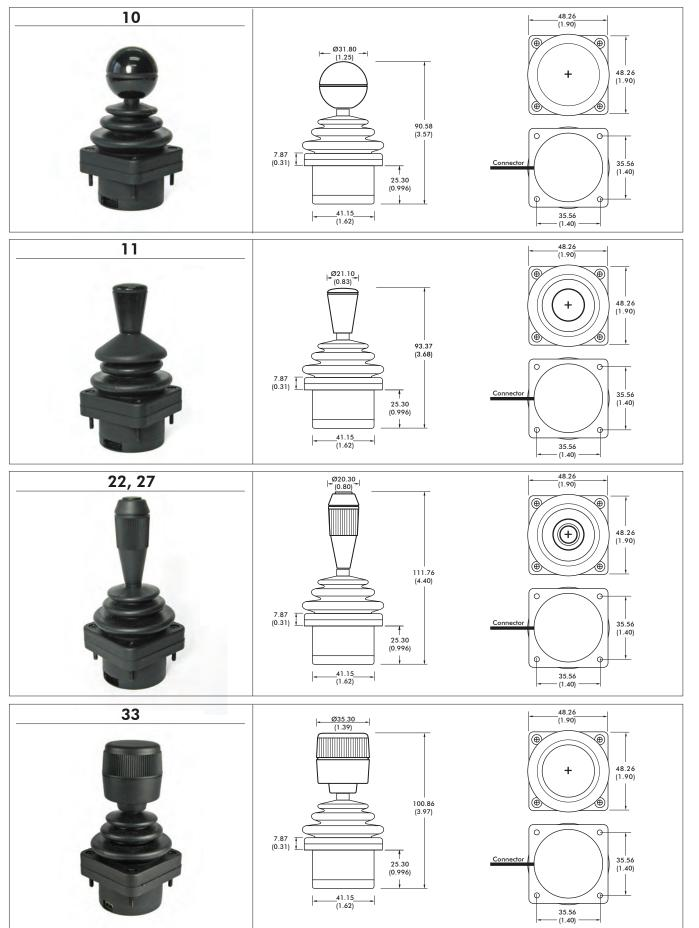
- All values are nominal

- Exact specifications may be subject to configuration. Contact Technical Support for the performance of your specific configuration

\* Excludes some handle options

# Hall effect joysticks


DIMENSIONAL DRAWINGS



Note: The company reserves the right to change specifications without notice.

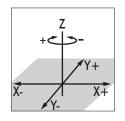
# Hall effect joysticks

DIMENSIONAL DRAWINGS - continued



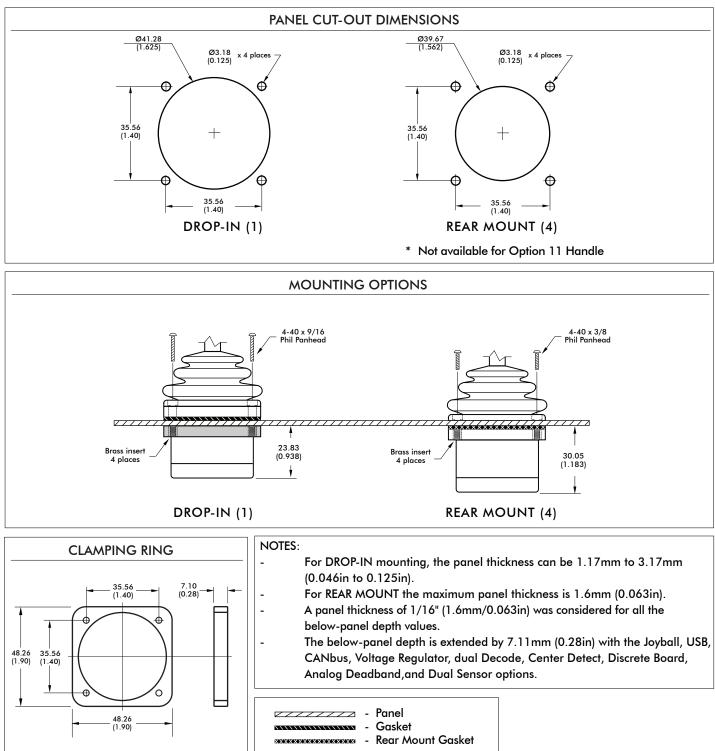
NOTES:

- 1. Dimensions are in mm/(inch)
- 2. Axes orientation:




# Hall effect joysticks

DIMENSIONAL DRAWINGS - continued



## Hall effect joysticks

CONFIGURATION OPTIONS



Hall effect joysticks

**CONFIGURATION OPTIONS - continued** 

### ADDITIONAL OUTPUT OPTIONS

### PLUG-AND-PLAY SOLUTIONS:

## USB

Featuring USB 1.1 HID compliant interface, CH Products' USB joysticks are recognized as standard HID "game controller" devices. Adhering to the HID specification, CH Products' USB joysticks are plug-and-play with most versions of Windows and Linux. Joystick button and axes assignments are dependent upon the controlled application.

#### **FEATURES**

- USB 1.1 HID compliant "game controller" device
  Easy to install and operate
- Functions determined by controlled application
- Standard Male Type A Connector



SUPPLIED WIRING

USB: USB Male Type A Connector with overmolded cable (Optional ruggedized military connectors are available.)

USB	Male	Type A	Connector
000	maio	17 PC / 1	Connector

nstalled game controllers Controller	Status	need to be calibrated. To calibrate it, go to t Axes	he Settings page.
CH Products USB Joystick	OK Properties	+ XAxis / YAxis ZAx. Buttons 1 2	
Advanced	Troubleshoot		

## Hall effect joysticks

**CONFIGURATION OPTIONS - continued** 

#### ADDITIONAL OUTPUT OPTIONS

### PLUG-AND-PLAY SOLUTIONS:

## JOYBALL (CURSOR EMULATION)

The Joyball option converts multi-axis joystick output into a mouse, trackball, or cursor control device. The joystick's internal microprocessor converts absolute axis position into a cursor velocity, which is translated as a relative trackball or mouse position. Supported protocols include Sun Microsystems (mouse systems 5vdc serial) and USB.

### **APPLICATIONS**

The Joyball option is ideal for vehicle applications subjected to dirt and high vibration which makes operating a traditional cursor control device difficult. The Joyball option is widely used in marine and military applications.

#### **FEATURES**

- HID compliant "pointing device"
- Plug-and-play with USB option .
- Ideal for marine GPS and navigation
- Environmental sealing up to IP68

#### SUPPLIED WIRING

- USB:
- USB Male Type A Connector with overmolded cable SUN mini-DIN plug with overmolded cable and strain relief SUN:

#### I/O COMPLEMENT/ USER SPECIFIED PARAMETERS:

- USB 4 pushbuttons 2 or 3 axes (X, Y, and Z "scroll")
  SUN 2 pushbuttons and 2 axes (X, Y)

luttons	Pointers	Pointer Option	s Hardware	
Device	18:			
Nam	e			Туре
D HID-compliant mouse			Mice and oth	
Mani Loca	ce Properti ufacturer: ition: Locat ce Status:		orking properly.	
		1	Troubleshoot	

Hall effect joysticks

CONFIGURATION OPTIONS - continued

### ADDITIONAL OUTPUT OPTIONS

## VOLTAGE REGULATOR

The Voltage Regulator is a multi-wired analog option used to mate to a variety of industrial control voltages. The Voltage Regulator may be used when the supply or output voltage is greater than 5V or when bipolar output is required.

User Specified Supply Voltage:

- 5 VDC
- 10 VDC
- 12 VDC
- 24 30 VDC

• Custom supply options available.

User Specified Output Voltage:

- 0-5 VDC
- 0-10 VDC
- +/-5 VDC
  +/-10 VDC
- Custom outputs available.

Supply Power	-	5VDC to 30VDC	
Supply Power Supply Current	-	90mA max	
	WIRING SPECI	FICATION	
Red wire	-	Supply power 5-30VDC	
Black wire	-	Ground	
Blue wire	-	X axis output	
Yellow wire	-	Y axis output	
Green wire	-	Z axis output	
White wire	-	Pushbutton common wire	

