2

Configuration of Customer Documents List

	P/N	Documents	No.	Title
-	HLEM_R/S-1	Specification Dwg. Cable Manual	SC-HLEM 01 JSA93270 JSA93271 JSA28789 BJM-HLEM101	1.25mm Spacing Connector for FPC/FFC (HLEM_R/S-) 1.25mm Spacing Connector for FPC/FFC (HLEM_S-1) Recommended cable and P.C. board (HLEM_R/S-)
	P/N	Documents	No.	Title
-	HLEM_R/S-2	Specification Dwg. Cable Manual	SC-HLEM 01 JSC29055 JSC29054 JSA28789 BJM-HLEM101	1.25mm Spacing Connector for FPC/FFC (HLEM_R-2) 1.25mm Spacing Connector for FPC/FFC (HLEM_S-2) Recommended cable and P.C. board (HLEM_R/S-)
	P/N	Documents	No.	Title
	HLEM_R/S-1RLF Note (3)	Specification Dwg. Cable Manual	SC-HLEM 01 JSA94071 JSA94072 JSA28789 BJM-HLEM101	1.25mm Spacing Connector for FPC/FFC (HLEM_R-1RLF) 1.25mm Spacing Connector for FPC/FFC (HLEM_S-1RLF) Recommended cable and P.C. board (HLEM_R/S-)
	P/N	Documents	No.	Title
	HLEMR/S-1RFLF Note ③)	Specification Dwg. Cable Manual	SC-HLEM 01 JSA94073 JSA94074 JSA28789 BJM-HLEM101	1.25mm Spacing Connector for FPC/FFC (HLEM_R-1RFLF) 1.25mm Spacing Connector for FPC/FFC (HLEM_S-1RFLF) Recommended cable and P.C. board (HLEM_R/S-)
	P/N	Documents	No.	Title
(See ②	HLEMR/S-2RLF Note ③)	Specification Dwg. Cable Manual	SC-HLEM 01 JSA96132 JSA96133 JSA28789 BJM-HLEM101	1.25mm Spacing Connector for FPC/FFC (HLEM_R-2RLF) 1.25mm Spacing Connector for FPC/FFC (HLEM_S-2RLF) Recommended cable and P.C. board (HLEM_R/S-)
	P/N	Documents	No.	Title
(See ②	HLEM_R/S-2RFLF Note 3)	Specification Dwg. Cable Manual	SC-HLEM 01 JSA96134 JSA96135 JSA28789 BJM-HLEM101	1.25mm Spacing Connector for FPC/FFC (HLEM_R-2RFLF) 1.25mm Spacing Connector for FPC/FFC (HLEM_S-2RFLF) Recommended cable and P.C. board (HLEM_R/S-) [mat't. code surfe

- THE HOUSING WILL WITHSTAND EXPOSURE TO 260 DEGREE PEAK TEMPERATURE FOR 10 SECONDS IN A WAVE SOLDER APPLICATION WITH A 1.57MM MINIMUM THICK CIRCUIT BOARD.
- THIS PRODUCT MEETS EUROPEAN UNION DIRECTIVES AND OTHER COUNTRY REGULATIONS AS DESCRIBED IN GS-22-008.
- PART NUMBERS ENDING IN "LF" MEANS FOR NOTE(2) LEAD FREE HLEMxxR/S-1/2R(F)LF IS EQUIVALENT TO PREVIOUS P/N HLEMxxR/S-1/2R(F).

mat'l. code surface /tolerance projection product family 58KF ASME Y14.5 ASME Y14.5 ltr ecn no dr date title tolerances unless otherwise A J04-0253 H.T 2004-08-03 .0±.3 1.25mm Spacing Connector B J05-0014 H.T 2005-01-13 .00±.10 (Customer documents list) S05-0145 D.T 2005-06-15 0°±2° .000±.050 scale D S05-0290 D.T 2005-10-14dr 2004-08-03 dwg no sheet 1 of 1 size E S06-0252 P.C 2006-07-28 engr H.Takakura 2004-08-03 JSA96023 Patrick Chua 2006-07-28 Joey Ng type Product Customer Drawing appol 2006-07-28 sheet revision E index sheet

PDM: Rev:E³

STATUS: Released Printed: Jan 28, 2008 =

form: A4mmXLc



Α

В

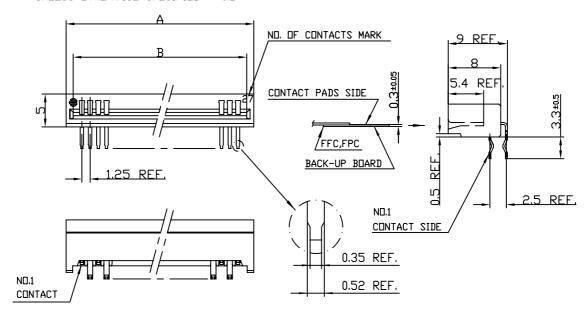
C

D

2

TOLERANCES

UNLESS OTHERWISE SPECIFIED : ±0.2



 $\begin{array}{c} \mathsf{MATERIAL} \ : \ \mathsf{INSULATOR} \ : \ \mathsf{PBT} \ \ \mathsf{RESIN} \ \ \mathsf{GLASS} \ \ \mathsf{REINFORCED} \ \ (\mathsf{UL}94\mathsf{V}-\mathsf{0}) \\ \mathsf{COLOR} \ : \ \mathsf{BLACK} \end{array}$

CONTACT : PHOSPHOR BRONZE (TIN PLATED ; THICKNESS: 1 micron)

NO. OF	(See Note 3)	DIMEN	SIDNS	21	HLEM21R-1RLF	29.80	27.66
CONTACTS	CAT. N□.	A ±0.3	B ±0.1	25	HLEM22R-1RLF	31.05	28,91
3	HLEM 3R-1RLF	7.30	5.16	23	HLEM23R-1RLF	32.30	30.16
4	HLEM 4R-1RLF	8.55	6.41	24	HLEM24R-1RLF	33.55	31.41
5	HLEM 5R-1RLF	9.80	7.66	25	HLEM25R-1RLF	34.80	32.66
6	HLEM 6R-1RLF	11.05	8.91	26	HLEM26R-1RLF	36.05	33,91
7	HLEM 7R-1RLF	12,30	10.16	27	HLEM27R-1RLF	37.30	35.16
8	HLEM 8R-1RLF	13.55	11.41	58	HLEM28R-1RLF	38.55	36.41
9	HLEM 9R-1RLF	14.80	12.66	29	HLEM29R-1RLF	39.80	37.66
10	HLEM10R-1RLF	16.05	13.91	30	HLEM30R-1RLF	41.05	38.91
11	HLEM 11 R-1RLF	17.30	15.16	31	HLEM31 R-1RLF	42.30	40.16
12	HLEM12R-1RLF	18.55	16.41	32	HLEM32R-1RLF	43.55	41.41
13	HLEM13R-1RLF	19.80	17.66	33	HLEM33R-1RLF	44.80	42.66
14	HLEM14R-1RLF	21.05	18.91	34	HLEM34R-1RLF	46.05	43.91
15	HLEM15R-1RLF	22.30	20.16	35	HLEM35R-1RLF	47.30	45.16
16	HLEM16R-1RLF	23.55	21.41	36	HLEM36R-1RLF	48.55	46.41
17	HLEM17R-1RLF	24.80	22.66	37	HLEM37R-1RLF	49.80	47.66
18	HLEM18R-1RLF	26.05	23.91	38	HLEM38R-1RLF	51.05	48.91
19	HLEM19R-1RLF	27.30	25.16	39	HLEM39R-1RLF	52.30	50.16
20	HLEM20R-1RLF	28,55	26.41	40	HLEM40R-1RLF	53.55	51.41

NOTES

Α

В

 C

Copyright FCI

- 1. THE HOUSING WILL WITHSTAND EXPOSURE TO 260 DEGREE PEAK TEMPERATURE FOR 10 SECONDS IN A WAVE SOLDER APPLICATION WITH A 1.57MM MINIMUM THICK CIRCUIT BOARD.
- 2. THIS PRODUCT MEETS EUROPEAN UNION DIRECTIVES AND OTHER COUNTRY REGULATIONS AS DESCRIBED IN GS-22-008.

3. PART NUMBERS ENDIND IN 'LF' MEANS FOR NOTE 2 LEAD FREE IDENTIFICATION. HLEMxxR/S-IRLF IS EQUIVALENT TO PREVIOUS P/N HLEMxxR/S-IR.

Cat. No. HLEM__R-1RLF (See Note 3)

mat	'l. c	ode				surf	ace		tole	ranc	e	proj	jecti	on	prod	luct	fam	ily					
						ISO 1	302	\vee	IS0	406	ISO '	101		1				5	8KF	•			
ltr	ecn	по	dr	date	<u>.</u>	toler	ance	s unl	ess o	therw	ise s	1101 pecifi	ed \	7	title	2							
AA	J04-	0253	H.T	2004-	08–03	anal				.0±.3	3		mm		1 2	5m	m '	Sna	cinc	g Co	onn	ecto	or
AB	S05-	0145	D.T	2005-	06-24	ungu	<u> </u>	ineaı				_		-] '	0111			-	,			
AC	S06-	0252	P.C	2006-	07–28	0°±2	±2*					scal	.e -	_			10	r r	PC.	/FF			
						đ٢	N	1.ltsu	ka	1997–	02-13	_			dwg	no			S	heet	1 c	f 1	size
						engr		S.Itc		1997–	02-13	F	C				ıc	۸ (٦ <i>ا</i> ر	771			_^ _
						chr	Pat	rick	Chua	2006-	-07–28	7					03	A :	940)71			Α4
						appd	Joey Ng 2			2006-	07-28				type	2	⊃roc	luct	Cus	tom	er [)raw	ing
she	et	revi	sion	AC	·											Ö							
inde	×	shee	<u></u> †	1																			

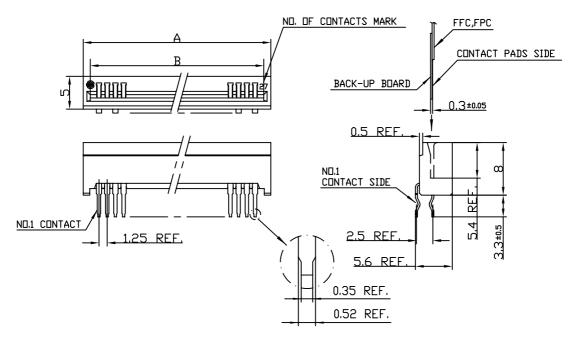
form: A4

D

1 PDM: Rev:AC



TOLERANCES
UNLESS OTHERWISE SPECIFIED: ±0.2



MATERIAL: INSULATOR : PBT RESIN GLASS REINFORCED (UL94V-0) COLOR : BLACK

CONTACT : PHOSPHOR BRONZE (TIN PLATED ; THICKNESS: 1 micron)

					, 11110KNL00- 1		
NO. OF	(See Note 3)	DIMEN	SIDNS	21	HLEM21S-1RLF	29.80	27.66
CONTACTS	CAT. N□.	A ±0.3	B ±0.1	S S	HLEM22S-1RLF	31.05	28.91
3	HLEM 3S-1RLF	7.30	5.16	23	HLEM23S-1RLF	32.30	30.16
4	HLEM 4S-1RLF	8.55	6.41	24	HLEM24S-1RLF	33.55	31,41
5	HLEM 5S-1RLF	9.80	7.66	25	HLEM25S-1RLF	34.80	32.66
6	HLEM 6S-1RLF	11.05	8.91	56	HLEM26S-1RLF	36.05	33.91
7	HLEM 7S-1RLF	12.30	10.16	27	HLEM27S-1RLF	37.30	35.16
8	HLEM 8S-1RLF	13.55	11.41	28	HLEM28S-1RLF	38.55	36.41
9	HLEM 9S-1RLF	14.80	12.66	29	HLEM29S-1RLF	39.80	37.66
10	HLEM10S-1RLF	16.05	13.91	30	HLEM30S-1RLF	41.05	38.91
11	HLEM 11 S-1RLF	17.30	15.16	31	HLEM31S-1RLF	42.30	40.16
12	HLEM 12S-1RLF	18.55	16.41	32	HLEM32S-1RLF	43.55	41.41
13	HLEM13S-1RLF	19.80	17.66	က	HLEM33S-1RLF	44.80	42.66
14	HLEM14S-1RLF	21.05	18.91	34	HLEM34S-1RLF	46.05	43.91
15	HLEM15S-1RLF	22.30	20.16	35	HLEM35S-1RLF	47.30	45.16
16	HLEM16S-1RLF	23.55	21.41	36	HLEM36S-1RLF	48.55	46.41
17	HLEM17S-1RLF	24.80	22.66	37	HLEM37S-1RLF	49.80	47.66
18	HLEM18S-1RLF	26.05	23.91	38	HLEM38S-1RLF	51.05	48.91
19	HLEM19S-1RLF	27.30	25.16	39	HLEM39S-1RLF	52.30	50.16
20	HLEM20S-1RLF	28.55	26.41	40	HLEM40S-1RLF	53.55	51.41

NOTES

Α

В

 C

- 1. THE HOUSING WILL WITHSTAND EXPOSURE TO 260 DEGREE PEAK TEMPERATURE FOR 10 SECONDS IN A WAVE SOLDER APPLICATION WITH A 1.57MM MINIMUM THICK CIRCUIT BOARD.
- 2. THIS PRODUCT MEETS EUROPEAN UNION DIRECTIVES AND OTHER COUNTRY REGULATIONS AS DESCRIBED IN GS-22-008.
- 3. PART NUMBERS ENDIND IN 'LF' MEANS FOR NOTE 2 LEAD FREE IDENTIFICATION. HLEMxxR/S-1RLF IS EQUIVALENT TO PREVIOUS P/N HLEMxxR/S-1R.

HLEM__S-1RLF (See Note 3)

mat	'l. cod	de				surf	ace	/	tole	ranc	е	pro,	jectio	חכ	product family								
						ISO 1	302	\vee	ISO -	406	IS0	1101 pecifi		1				5	8KF	-			
ltr	ecn r	no dr	ŗ	date		toler	lerances unless otherwise						4	7	title	2							
AA	J04-02	253 H.	.T 2	2004-0	8-03	anal				.0±.3	5		mm		1 2	5m	m '	Sna	cinc	g Co	าทท	ecto	٦r
AB	S05-0	145 D.	.T. 2	2005-0	6–24	ungt	li	_ · · · · · · ·						-	' '	.0111						CCC	<i>)</i>
AC	506-02	252 P.	.C 2	2006-0	7–28	0°±2	2*					scal	le -	_			10	rг	PC,	/FF			
						dr	М	l.ltsul	ka	1997–	02-13	_			dwg	no			s	heet	1 (of 1	size
						engr		S.Ito		1997–	02–13		C				ıc	۸ (140	77			$ _{A_4}$
						chr	Patr	ick (Chua	2006-	07–28			= 1			05	A 5	14C	72			 4
						appd	Jo	pey I	٧g	2006-	07-28				type	2	Proc	luct	Cus	tom	er l	Draw	ing
she	et r	evisio	on	AC																			
inde	x s	heet		1										·									

form: A4

D

PDM: Rev:AC

STATUS: Released

Printed: Jan 28, 2008

C

В

D

2



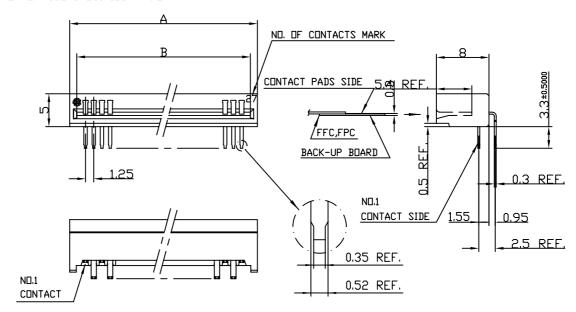
В

C

D

TOLERANCES

UNLESS OTHERWISE SPECIFIED : ±0.2



MATERIAL: INSULATOR : PBT RESIN GLASS REINFORCED (UL94V-0)

COLOR : BLACK

CONTACT : PHOSPHOR BRONZE :TIN PLATED; THICKNESS: 1 micron)

NO. OF	OAT NE	DIMEN	SIDNS	21	HLEM21R-2R	29.80	27.66
CONTACTS	CAT. N□.	A ±0.3	B ±0.1	22	HLEM22R-2R	31.05	28.91
3	HLEM 3R-2R	7.30	5.16	23	HLEM23R-2R	32.30	30.16
4	HLEM 4R-2R	8.55	6.41	24	HLEM24R-2R	33.55	31.41
5	HLEM 5R-2R	9.80	7.66	25	HLEM25R-2R	34.80	32.66
6	HLEM 6R-2R	11.05	8.91	26	HLEM26R-2R	36.05	33.91
7	HLEM 7R-2R	12.30	10.16	27	HLEM27R-2R	37,30	35.16
8	HLEM 8R-2R	13.55	11.41	28	HLEM28R-2R	38.55	36.41
9	HLEM 9R-2R	14.80	12.66	29	HLEM29R-2R	39,80	37.66
10	HLEM 10R-2R	16.05	13.91	30	HLEM30R-2R	41.05	38.91
11	HLEM 11R-2R	17.30	15.16	31	HLEM31R-2R	42,30	40.16
12	HLEM 12R-2R	18.55	16.41	32	HLEM32R-2R	43,55	41.41
13	HLEM 13R-2R	19.80	17.66	33	HLEM33R-2R	44.80	42.66
14	HLEM 14R-2R	21.05	18.91	34	HLEM34R-2R	46.05	43.91
15	HLEM 15R-2R	22.30	20.16	35	HLEM35R-2R	47,30	45.16
16	HLEM 16R-2R	23.55	21.41	36	HLEM36R-2R	48.55	46.41
17	HLEM 17R-2R	24.80	22.66	37	HLEM37R-2R	49.80	47.66
18	HLEM 18R-2R	26.05	23.91	38	HLEM38R-2R	51.05	48.91
19	HLEM 19R-2R	27.30	25.16	39	HLEM39R-2R	52.30	50.16
20	HLEM 20R-2R	28.55	26,41	40	HLEM40R-2R	53.55	51.41

NOTES

В

C

- THE HOUSING WILL WITHSTAND EXPOSURE TO 260 DEGREE PEAK TEMPERATURE FOR 10 SECONDS IN A WAVE SOLDERAPPLICATION WITH A 1.75MM MINIMUM THICK CIRCUIT BOARD. THIS PRODUCT MEETS EUROPEAN UNION DIRECTIVES AND OTHER COUNTRY REGULATIONS AS
- DESCRIBED IN GS-22-008.
- PART NUMBERS ENDING IN "LF" MEANS FOR NOTES 2 LEAD FREE IDENTIFICATION. HLEMxxR-2RLF IS EQUIVALENT TO PREVIOUS P/N HLEMxxR-2R.

(Cat. No. HLEM__R-2R) (See Note 3)

ma	t'l. c	ode				surfo	ıce		/tole	ranc	:e	proj	jectio	חכ	prod	duct	fam	ily					
						ISO 1	302	\vee	ISO	406	ISO ⁻	101_		1				5	8KF	•			
ltr	ecn		dr	date	2	ISO 1	ınce	s unl	ess c	therw	ise s	peciri	ed _	<u> </u>	title	<u> </u>							
A	J04-	0439	H.T	2004-1	12-06	anal							mm		1 2	5m	m '	Sna	cinc	n Co	onn	ecto	or I
В	S05-	0176	D.T	2005-0	06-24	ungt	<u> </u>	inea	г			-		-	1.25mm Spacing Connect for FPC/FFC								'
С	S06-	0252	P.C	2006-0	07–28							scal	le -	_			10	ſГ	PC.	<u>/ </u>			
						dr	Н.	Takal	kura	2004-	-12-06	_		I	dwg	no			S	heet	1 c	f 1	size
						engr	Н.	Takal	kura	2004-	12-06		C	, I			ıc	۸ () G 1	32			$ A_4 $
						chr	Pat	rick	Chua	2006-	-07–28			<i>7)</i>			05	A S	101	32			 4
				<u> </u>		аррф	J	oey	Ng	2006-	-07-28				type	<u> </u>	Proc	luct	Cus	stom	er [<u>)raw</u>	ing
she	eet	revi	sion	С																			
ind	ex	shee	<u>†</u>	1																			

form: A4

D

PDM: Rev:C



В

C

D

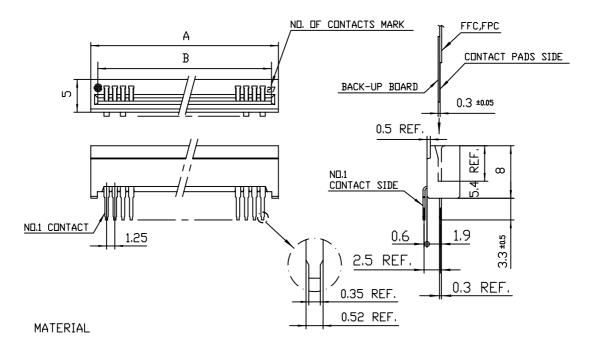
TOLERANCES

Α

В

C

UNLESS OTHERWISE SPECIFIED : ±0.2



INSULATOR : PBT RESIN GLASS REINFORCED (UL94 \lor -0) COLOR : BLACK

CONTACT : PHOSPHOR BRONZE :TIN PLATED(LEAD FREE)

NO. OF	CAT. ND.	DIMEN	SIONS	21	HLEM21S-2R	29.80	27.66
CONTACTS	CAT. NU.	A ±0.3	B ±0.1	22	HLEM22S-2R	31.05	28.91
3	HLEM 3S-2R	7.30	5.16	23	HLEM23S-2R	32.30	30.16
4	HLEM 4S-2R	8.55	6.41	24	HLEM24S-2R	33.55	31,41
5	HLEM 5S-2R	9.80	7.66	25	HLEM25S-2R	34.80	32.66
6	HLEM 6S-2R	11.05	8.91	26	HLEM26S-2R	36.05	33.91
7	HLEM 7S-2R	12.30	10.16	27	HLEM27S-2R	37.30	35.16
8	HLEM 8S-2R	13.55	11.41	28	HLEM28S-2R	38.55	36.41
9	HLEM 9S-2R	14.80	12.66	29	HLEM29S-2R	39.80	37.66
10	HLEM 10S-2R	16.05	13.91	30	HLEM30S-2R	41.05	38.91
11	HLEM 11S-2R	17.30	15.16	31	HLEM31S-2R	42.30	40.16
12	HLEM 12S-2R	18.55	16.41	32	HLEM32S-2R	43.55	41.41
13	HLEM 13S-2R	19.80	17.66	33	HLEM33S-2R	44.80	42.66
14	HLEM 14S-2R	21.05	18.91	34	HLEM34S-2R	46.05	43.91
15	HLEM 15S-2R	22.30	20.16	35	HLEM35S-2R	47.30	45.16
16	HLEM 16S-2R	23.55	21.41	36	HLEM36S-2R	48.55	46.41
17	HLEM 17S-2R	24.80	22.66	37	HLEM37S-2R	49.80	47.66
18	HLEM 18S-2R	26.05	23.91	38	HLEM38S-2R	51.05	48.91
19	HLEM 19S-2R	27.30	25.16	39	HLEM39S-2R	52.30	50.16
20	HLEM 20S-2R	28.55	26.41	40	HLEM40S-2R	53.55	51.41

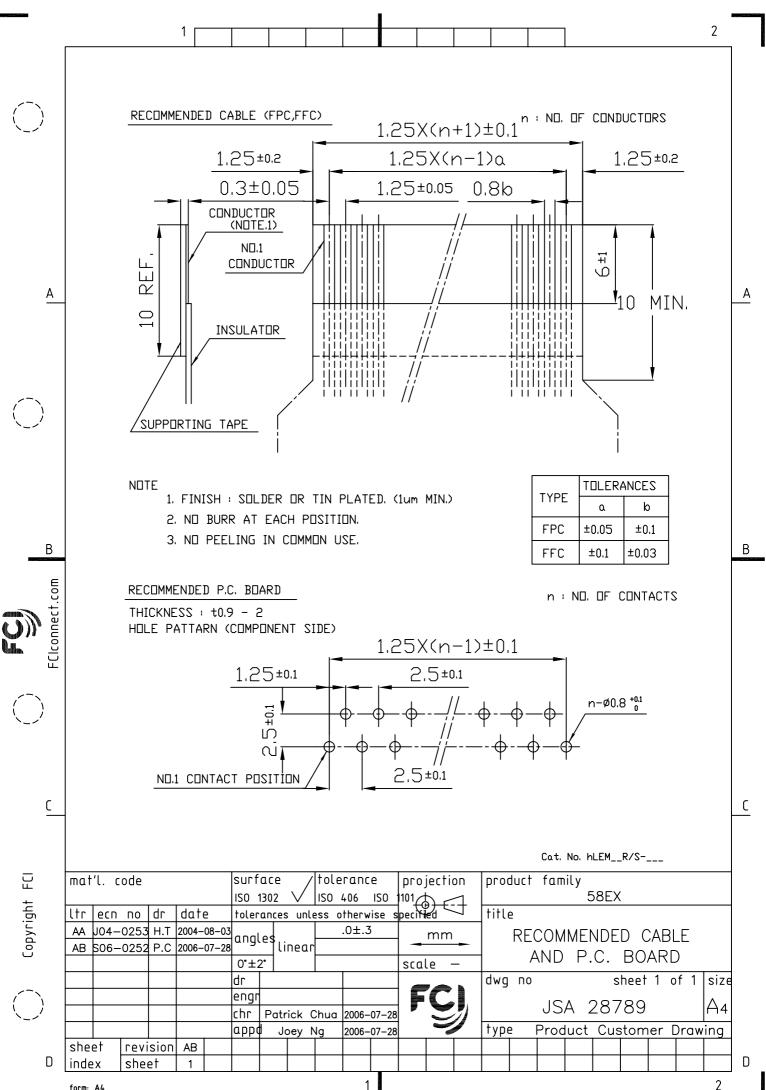
(Cat. No. HLEM__S-2R)

mat	'l. c	ode				surf	ace	2	/ tole	ranc	:e	pro.	jectio	חכ	pro	duct	fam	ily					
						ISO 1	1302	: V	IS0	406	IS0	101	b	1				5	8KF	-			
ltr	ecn	no	dr	date		toler	anc	es un	ISO less o	therw	ise s	pecifi		7	title	9							
Α	J04-	0439	H.T	2004-1	2–06	anal							mm		1 2	5m	m '	Spa	cinc	r C	onn	ecto	or l
В	S05-	0176	D.T	2005-0	6–24	unge		l (illean)						-	1.25mm Spacing Connector for FPC/FFC							'	
С	S06-	0252	P.C	2006-0°	7–28							sca	le -	_			10	f F	<u> </u>	<u>/ </u>			
						dr									dwg	no			S	heet	1 (of 1	size
						engr						F	C	, I			ıc	A S) G 1	77			 A4
						chr	Pa	trick	Chua	2006-	-07-28	7		<i>7)</i>			00	A S	<i>1</i> 0 i	$\frac{3}{2}$			 4
						appd	j	Joey	Ng	2006-	-07-28				type	2	Proc	luct	Cus	stom	er	Draw	ing
she	et	revi	sion	С																			
inde	≥X	shee	<u>†</u>	1																			

form: A4

D

DDM: Pov:C



form: A4

PDM: Rev:AB

STATUS: Released

Printed: Jan 28, 2008