


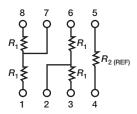
Vishay Dale Thin Film

Molded, 50 mil Pitch, Dual-In-Line Thin Film Divider, Surface Mount Resistor Network



Vishay Dale Thin Film ORNV series voltage dividers provide optimum ratio precision, small size and exceptional stability for most applications. They offer a wide ratio range that is listed in the selection guide and are available for immediate delivery. The tight ratio tolerance offered on the standard ratios will provide exceptional performance throughout life.

SCHEMATIC



FEATURES

- Close ratio tolerance (0.05 %)
- Tight TCR tracking ± 5 ppm/°C
- 0.068" (1.73 mm) maximum seated height
- Rugged molded case construction with no internal solder (JEDEC MS-012 variation AA package)



- Compliant to RoHS Directive 2002/95/EC
- Halogen-free according to IEC 61249-2-21 definition

Note

* Pb containing terminations are not RoHS compliant, exemptions may apply

TYPICAL PERFORMANCE

| | ABSOLUTE | TRACKING |
|------|----------|----------|
| TCR | 25 | 5 |
| | ABSOLUTE | RATIO |
| TOL. | 0.1 | 0.05 |

| STANDARD RESISTANCE OFFERING | | | |
|--|-----------------------------------|--|--|
| R_1 (Ω) (4 Voltage Divider Resistors) | R_2 (Ω) (Reference) | | |
| | 2K | | |
| 2K | 5K | | |
| | 10K | | |
| | 5K | | |
| | 10K | | |
| 5K, 10K, 20K, 25K, 50K | 20K | | |
| | 25K | | |
| | 50K | | |

Note

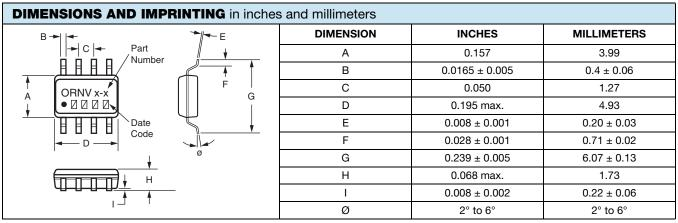
Consult factory for additional values and schematics

| STANDARD ELECTRICAL SPECIFICATIONS | | |
|------------------------------------|---------------------------------|---------------------|
| TEST | SPECIFICATIONS | CONDITIONS |
| Material | Passivated nichrome | - |
| Pin/Lead Number | 8 | - |
| Resistance Range | 2 kΩ to 50 kΩ | - |
| TCR: Absolute | ± 25 ppm/°C | - 55 °C to + 125 °C |
| TCR: Tracking | ± 5 ppm/°C | - 55 °C to + 125 °C |
| Tolerance: Absolute | ± 0.1 % | + 25 °C |
| Tolerance: Ratio | ± 0.05 % | + 25 °C |
| Power Rating: Resistor | 100 mW | Maximum at + 70 °C |
| Power Rating: Package | 400 mW | Maximum at + 70 °C |
| Stability: Absolute | ΔR ± 0.05 % | 2000 h at + 70 °C |
| Stability: Ratio | ΔR ± 0.015 % | 2000 h at + 70 °C |
| Voltage Coefficient | < 0.1 ppm/V | - |
| Working Voltage | 100 V max. not to exceed √P x R | - |
| Operating Temperature Range | - 55 °C to + 125 °C | - |
| Storage Temperature Range | - 55 °C to + 150 °C | - |
| Noise | < - 30 dB | - |
| Thermal EMF | 0.08 μV/°C | - |
| Shelf Life Stability: Absolute | ΔR ± 0.01 % | 1 year at + 25 °C |
| Shelf Life Stability: Ratio | ΔR ± 0.002 % | 1 year at + 25 °C |

Revision: 01-Sep-11 Document Number: 60112



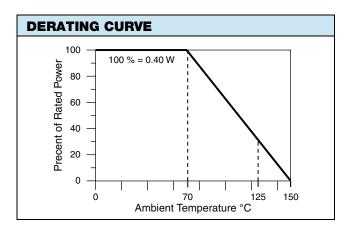
Vishay Dale Thin Film

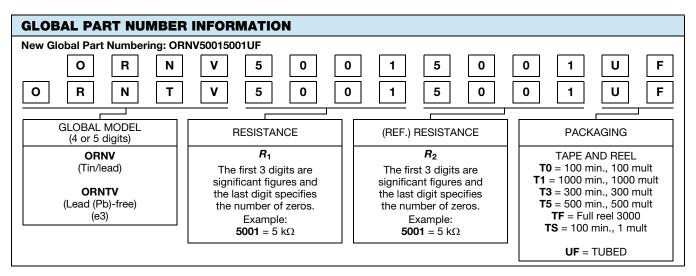


Note

• Marking - Vishay symbol, part number from ordering information

| MECHANICAL SPECIFICATIONS | | |
|------------------------------------|---------------------|--|
| Resistive Element | Passivated nichrome | |
| Substrate Material | Silicon | |
| Body | Molded epoxy | |
| Terminals | Copper alloy | |
| Lead (Pb)-free Option | 100 % matte tin | |
| Tin Lead Option | Sn90 | |
| Tin Lead and Lead (Pb)-free Finish | Plated | |







Legal Disclaimer Notice

Vishay

Disclaimer

ALL PRODUCT, PRODUCT SPECIFICATIONS AND DATA ARE SUBJECT TO CHANGE WITHOUT NOTICE TO IMPROVE RELIABILITY, FUNCTION OR DESIGN OR OTHERWISE.

Vishay Intertechnology, Inc., its affiliates, agents, and employees, and all persons acting on its or their behalf (collectively, "Vishay"), disclaim any and all liability for any errors, inaccuracies or incompleteness contained in any datasheet or in any other disclosure relating to any product.

Vishay makes no warranty, representation or guarantee regarding the suitability of the products for any particular purpose or the continuing production of any product. To the maximum extent permitted by applicable law, Vishay disclaims (i) any and all liability arising out of the application or use of any product, (ii) any and all liability, including without limitation special, consequential or incidental damages, and (iii) any and all implied warranties, including warranties of fitness for particular purpose, non-infringement and merchantability.

Statements regarding the suitability of products for certain types of applications are based on Vishay's knowledge of typical requirements that are often placed on Vishay products in generic applications. Such statements are not binding statements about the suitability of products for a particular application. It is the customer's responsibility to validate that a particular product with the properties described in the product specification is suitable for use in a particular application. Parameters provided in datasheets and/or specifications may vary in different applications and performance may vary over time. All operating parameters, including typical parameters, must be validated for each customer application by the customer's technical experts. Product specifications do not expand or otherwise modify Vishay's terms and conditions of purchase, including but not limited to the warranty expressed therein.

Except as expressly indicated in writing, Vishay products are not designed for use in medical, life-saving, or life-sustaining applications or for any other application in which the failure of the Vishay product could result in personal injury or death. Customers using or selling Vishay products not expressly indicated for use in such applications do so at their own risk. Please contact authorized Vishay personnel to obtain written terms and conditions regarding products designed for such applications.

No license, express or implied, by estoppel or otherwise, to any intellectual property rights is granted by this document or by any conduct of Vishay. Product names and markings noted herein may be trademarks of their respective owners.

Material Category Policy

Vishay Intertechnology, Inc. hereby certifies that all its products that are identified as RoHS-Compliant fulfill the definitions and restrictions defined under Directive 2011/65/EU of The European Parliament and of the Council of June 8, 2011 on the restriction of the use of certain hazardous substances in electrical and electronic equipment (EEE) - recast, unless otherwise specified as non-compliant.

Please note that some Vishay documentation may still make reference to RoHS Directive 2002/95/EC. We confirm that all the products identified as being compliant to Directive 2002/95/EC conform to Directive 2011/65/EU.

Vishay Intertechnology, Inc. hereby certifies that all its products that are identified as Halogen-Free follow Halogen-Free requirements as per JEDEC JS709A standards. Please note that some Vishay documentation may still make reference to the IEC 61249-2-21 definition. We confirm that all the products identified as being compliant to IEC 61249-2-21 conform to JEDEC JS709A standards.

Revision: 02-Oct-12 Document Number: 91000